

2023 ANNUAL GROUNDWATER MONITORING AND CORRECTIVE ACTION REPORT
847 LANDFILL
LAWRENCE ENERGY CENTER
LAWRENCE, KANSAS

by Haley & Aldrich, Inc. Cleveland, Ohio

for Evergy Kansas Central, Inc. Topeka, Kansas

File No. 129778-041 January 2024

### **Table of Contents**

				Page
1.	Intro	oductio	n	1
	1.1	40 CFR	R § 257.90(e)(6) SUMMARY	1
		1.1.1	40 CFR § 257.90(e)(6)(i) – Initial Monitoring Program	1
		1.1.2	40 CFR § 257.90(e)(6)(ii) – Final Monitoring Program	1
		1.1.3	40 CFR § 257.90(e)(6)(iii) – Statistically Significant Increases	1
		1.1.4	40 CFR § 257.90(e)(6)(iv) – Statistically Significant Levels	2
		1.1.5	40 CFR § 257.90(e)(6)(v) – Selection of Remedy	3
		1.1.6	40 CFR § 257.90(e)(6)(vi) – Remedial Activities	3
2.	40 C	4		
	2.1	40 CFR	R § 257.90(a)	4
	2.2	40 CFR	R § 257.90(e) – SUMMARY	4
		2.2.1	Status of the Groundwater Monitoring Program	4
		2.2.2	Key Actions Completed	4
		2.2.3	Problems Encountered	5
		2.2.4	Actions to Resolve Problems	5
		2.2.5	Project Key Activities for Upcoming Year	5
	2.3	40 CFR	R § 257.90(e) – INFORMATION	5
		2.3.1	40 CFR § 257.90(e)(1)	5
		2.3.2	40 CFR § 257.90(e)(2) – Monitoring System Changes	6
		2.3.3	40 CFR § 257.90(e)(3) – Summary of Sampling Events	6
		2.3.4	40 CFR § 257.90(e)(4) – Monitoring Transition Narrative	6
		2.3.5	40 CFR § 257.90(e)(5) – Other Requirements	6

Revision No.	Date	Notes

i



### **List of Tables**

Table No. Title

I Summary of Analytical Results – 2023 Detection Monitoring

### **List of Figures**

Figure No.	Title
1	847 Landfill Monitoring Well Location Map
2	847 Landfill Groundwater Potentiometric Elevation Contour Map – March 08, 2023
3	847 Landfill Groundwater Potentiometric Elevation Contour Map – September 7, 2023

### **List of Attachments**

### Attachment 1 – Statistical Analyses

- 1-1 September 2022 Semi-Annual Groundwater Assessment Monitoring Data Statistical Evaluation
- 1-2 March 2023 Semi-Annual Groundwater Assessment Monitoring Data Statistical Evaluation

### **Attachment 2 – Laboratory Analytical Reports**

- 2-1 March 2023 Semi-Annual Sampling Event Laboratory Analytical Report
- 2-2 September 2023 Semi-Annual Sampling Event Laboratory Analytical Report



This Annual Groundwater Monitoring and Corrective Action Report documents the groundwater monitoring program for the Lawrence Energy Center (LEC) 847 Landfill consistent with applicable sections of 257.90 through 257.98, and describes activities conducted in the prior calendar year (2023) and documents compliance with the U.S. Environmental Protection Agency Coal Combustion Residual Rule. I certify that the 2023 Annual Groundwater Monitoring and Corrective Action Report for the LEC 847 Landfill is, to the best of my knowledge, accurate and complete.

Signed:

Professional Geologist

Print Name: Mark Nicholls

Kansas License No.: Professional Geologist No. 881

Title: Principal Consultant

Company: Haley & Aldrich, Inc.

### 1. Introduction

This 2023 Annual Groundwater Monitoring and Corrective Action Report (Annual Report) addresses the 847 Landfill (also known as Ash Landfill 847) at the Lawrence Energy Center (LEC), operated by Evergy Kansas Central, Inc. (Evergy). This Annual Report was developed in accordance with the U.S. Environmental Protection Agency Coal Combustion Residual (CCR) Rule (Rule) effective October 19, 2015, including subsequent revisions, specifically Title 40 Code of Federal Regulations (40 CFR), subsection 257.90(e). The Annual Report documents the groundwater monitoring system for the 847 Landfill consistent with applicable sections of 257.90 through 257.98, and describes activities conducted in the prior calendar year (2023) and documents compliance with the Rule. The specific requirements for the Annual Report listed in § 257.90(e) of the Rule are provided in Sections 1 and 2 of this Annual Report and are in bold italic font, followed by a short narrative describing how each Rule requirement has been met.

### 1.1 40 CFR § 257.90(E)(6) SUMMARY

A section at the beginning of the annual report that provides an overview of the current status of groundwater monitoring and corrective action programs for the CCR unit. At a minimum, the summary must specify all of the following:

### 1.1.1 40 CFR § 257.90(e)(6)(i) – Initial Monitoring Program

At the start of the current annual reporting period, whether the CCR unit was operating under the detection monitoring program in § 257.94 or the assessment monitoring program in § 257.95;

At the start of the current annual reporting period (January 1, 2023), the 847 Landfill was operating under a detection monitoring program in compliance with 40 CFR § 257.94.

### 1.1.2 40 CFR § 257.90(e)(6)(ii) – Final Monitoring Program

At the end of the current annual reporting period, whether the CCR unit was operating under the detection monitoring program in § 257.94 or the assessment monitoring program in § 257.95;

At the end of the current annual reporting period (December 31, 2023), the 847 Landfill was operating under a detection monitoring program in compliance with 40 CFR § 257.94.

### 1.1.3 40 CFR § 257.90(e)(6)(iii) – Statistically Significant Increases

If it was determined that there was a statistically significant increase over background for one or more constituents listed in Appendix III to this part pursuant to § 257.94(e):

### 1.1.3.1 40 CFR § 257.90(e)(6)(iii)(a) – Statistically Significant Increase Constituents

Identify those constituents listed in Appendix III to this part and the names of the monitoring wells associated with such an increase; and



No statistically significant increases (SSI) over background were identified during the previous calendar year (2023). The statistical evaluation reports for semi-annual assessment monitoring sampling events from September 2022 and March 2023 were completed in February 2023 and July 2023, respectively, and are included in Attachment 1.

1.1.3.2 40 CFR § 257.90(e)(6)(iii)(b) – Initiation of Assessment Monitoring

Provide the date when the assessment monitoring program was initiated for the CCR unit.

No SSIs over background were identified during the previous calendar year (2023); therefore, an assessment monitoring program was not initiated for the 847 Landfill in 2023.

1.1.4 40 CFR § 257.90€(6)(iv) – Statistically Significant Levels

If it was determined that there was a statistically significant level above the groundwater protection standard for one or more constituents listed in Appendix IV to this part pursuant to § 257.95(g) include all of the following:

1.1.4.1 40 CFR § 257.90(e)(6)(iv)(A) – Statistically Significant Level Constituents

Identify those constituents listed in Appendix IV to this part and the names of the monitoring wells associated with such an increase;

The 847 Landfill remains in detection monitoring, and no Appendix IV constituents were collected or analyzed in 2023. Therefore, no statistically significant levels above the groundwater protection standard were identified for the 847 Landfill.

1.1.4.2 40 CFR § 257.90(e)(6)(iv)(B) – Initiation of the Assessment of Corrective Measures

Provide the date when the assessment of corrective measures was initiated for the CCR unit;

No assessment of corrective measures was required to be initiated in 2023 for this unit. The 847 Landfill remained in detection monitoring during 2023.

1.1.4.3 40 CFR § 257.90(e)(6)(€(C) – Assessment of Corrective Measures Public Meeting

Provide the date when the public meeting was held for the assessment of corrective measures for the CCR unit; and

An assessment of corrective measures was not required for the 847 Landfill in 2023; therefore, a public meeting was not held.

1.1.4.4 40 CFR § 257.90(e)(6)(iv)(D) – Completion of the Assessment of Corrective Measures

Provide the date when the assessment of corrective measures was completed for the CCR unit.



No assessment of corrective measures was required to be initiated in 2023 for this unit. The 847 Landfill remained in detection monitoring during 2023.

### 1.1.5 40 CFR § 257.90(e)(6)(v) – Selection of Remedy

Whether a remedy was selected pursuant to § 257.97 during the current annual reporting period, and if so, the date of remedy selection; and

The 847 Landfill remains in detection monitoring, and no remedy was required to be selected.

### 1.1.6 40 CFR § 257.90(e)(6)(vi) – Remedial Activities

Whether remedial activities were initiated or are ongoing pursuant to § 257.98 during the current annual reporting period.

No remedial activities were required in 2023.



### 2. 40 CFR § 257.90 Applicability

### 2.1 40 CFR § 257.90(a)

All CCR landfills, CCR surface impoundments, and lateral expansions of CCR units are subject to the groundwater monitoring and corrective action requirements under §§ 257.90 through 257.99, except as provided in paragraph (g) [Suspension of groundwater monitoring requirements] of this section.

Evergy has installed and certified a groundwater monitoring system at the LEC 847 Landfill. The 847 Landfill is subject to the groundwater monitoring and corrective action requirements described under 40 CFR §§ 257.90 through 257.98. This document addresses the requirement for the Owner/Operator to prepare an Annual Report in accordance with § 257.90(e).

### 2.2 40 CFR § 257.90(e) – SUMMARY

Annual groundwater monitoring and corrective action report. For existing CCR landfills and existing CCR surface impoundments, no later than January 31, 2018, and annually thereafter, the owner or operator must prepare an annual groundwater monitoring and corrective action report. For new CCR landfills, new CCR surface impoundments, and all lateral expansions of CCR units, the owner or operator must prepare the initial annual groundwater monitoring and corrective action report no later than January 31 of the year following the calendar year a groundwater monitoring system has been established for such CCR unit as required by this subpart, and annually thereafter. For the preceding calendar year, the annual report must document the status of the groundwater monitoring and corrective action program for the CCR unit, summarize key actions completed, describe any problems encountered, discuss actions to resolve the problems, and project key activities for the upcoming year. For purposes of this section, the owner or operator has prepared the annual report when the report is placed in the facility's operating record as required by § 257.105(h)(1).

This Annual Report describes monitoring completed and actions taken for the groundwater monitoring system at the LEC 847 Landfill as required by the Rule. Groundwater sampling and analysis was conducted in accordance with requirements described in § 257.93, and the status of the groundwater monitoring program described in § 257.94 is provided in this report. This Annual Report documents the applicable groundwater-related activities completed in the calendar year 2023.

### 2.2.1 Status of the Groundwater Monitoring Program

The 847 Landfill remained in the detection monitoring program during 2023.

### 2.2.2 Key Actions Completed

The 2022 Annual Groundwater Monitoring and Corrective Action Report was completed in January 2023. Statistical evaluation was completed in February 2023 on analytical data from the September 2022 semi-annual detection monitoring sampling event. Semi-annual detection monitoring events were completed in March and September 2023. Statistical evaluation was completed in July 2023 on



analytical data from the March 2023 semi-annual detection monitoring sampling event. Statistical evaluation of the results from the September 2023 semi-annual detection monitoring sampling event are due to be completed in January 2024 and will be reported in the next annual report.

### 2.2.3 Problems Encountered

Problems encountered during groundwater monitoring activities in 2023 consisted of:

- A sampling error during the March 2023 semi-annual detection monitoring sampling event necessitated a verification sample to be collected from monitoring well MW-31R during April 2023.
  - A laboratory analytical error required the laboratory to reanalyze chloride, fluoride, and total dissolved solids for the MW-31R verification sample that was collected in April 2023.
- Laboratory analytical errors required the laboratory to reanalyze the following analytical results for the September 2023 semi-annual detection monitoring sampling event:
  - Chloride and sulfate for monitoring well MW-35;
  - Boron, calcium, chloride, sulfate, and total dissolved solids for monitoring well MW-31R;
     and
  - Boron, calcium, and sulfate for monitoring well MW-33.

### 2.2.4 Actions to Resolve Problems

The resolution of problems encountered in 2023 included collecting a verification groundwater sample from MW-31R and additional laboratory analyses, as described above. The analytical results were revised accordingly. No other problems were encountered at the 847 Landfill in 2023; therefore, no additional actions to resolve problems were required.

### 2.2.5 Project Key Activities for Upcoming Year

Key activities planned for 2024 include completion of the 2023 Annual Groundwater Monitoring and Corrective Action Report, statistical evaluation of semi-annual detection monitoring analytical data collected in September 2023, and semi-annual detection monitoring and subsequent statistical evaluations.

### 2.3 40 CFR § 257.90(e) – INFORMATION

At a minimum, the annual groundwater monitoring and corrective action report must contain the following information, to the extent available:

### 2.3.1 40 CFR § 257.90(e)(1)

A map, aerial image, or diagram showing the CCR unit and all background (or upgradient) and downgradient monitoring wells, to include the well identification numbers, that are part of the groundwater monitoring program for the CCR unit;



As required by § 257.90(e)(1), a map showing the locations of the CCR unit and associated upgradient and downgradient monitoring wells for the 847 Landfill is included in this report as Figure 1.

### 2.3.2 40 CFR § 257.90(e)(2) – Monitoring System Changes

Identification of any monitoring wells that were installed or decommissioned during the preceding year, along with a narrative description of why those actions were taken;

No monitoring wells were installed or decommissioned during 2023.

### 2.3.3 40 CFR § 257.90(e)(3) – Summary of Sampling Events

In addition to all the monitoring data obtained under § 257.90 through § 257.98, a summary including the number of groundwater samples that were collected for analysis for each background and downgradient well, the dates the samples were collected, and whether the sample was required by the detection monitoring or assessment monitoring programs;

In accordance with § 257.94(b), two independent detection monitoring samples from each background and downgradient monitoring well were collected during 2023. A summary including the sample names, dates of sample collection, field parameters, and monitoring data obtained for the groundwater monitoring program for the 847 Landfill is presented in Table I of this report, with corresponding laboratory analytical reports provided in Attachment 2. Groundwater potentiometric elevation contour maps, along with calculated groundwater flow rates and directions, associated with each groundwater monitoring sampling event in 2023 are provided in Figures 2 and 3.

### 2.3.4 40 CFR § 257.90(e)(4) – Monitoring Transition Narrative

A narrative discussion of any transition between monitoring programs (e.g., the date and circumstances for transitioning from detection monitoring to assessment monitoring in addition to identifying the constituent(s) detected at a statistically significant increase over background levels); and

There was no transition between monitoring programs in 2023. Only detection monitoring was conducted in 2023.

### 2.3.5 40 CFR § 257.90(e)(5) – Other Requirements

Other information required to be included in the annual report as specified in § 257.90 through § 257.98.

This Annual Report documents activities conducted to comply with §§ 257.90 through 257.94 of the Rule. It is understood that there are supplemental references in §§ 257.90 through 257.98 that must be placed in the Annual Report. The following requirements include relevant and required information in the Annual Report for the activities completed in calendar year 2023.



### 2.3.5.1 40 CFR § 257.94(d)(3) – Demonstration for Alternative Detection Monitoring Frequency

The owner or operator must obtain a certification from a qualified professional engineer or approval from the Participating State Director or approval from EPA where EPA is the permitting authority stating that the demonstration for an alternative groundwater sampling and analysis frequency meets the requirements of this section. The owner or operator must include the demonstration providing the basis for the alternative monitoring frequency and the certification by a qualified professional engineer or the approval from the Participating State Director or approval from EPA where EPA is the permitting authority in the annual groundwater monitoring and corrective action report required by § 257.90(e).

An alternative groundwater detection monitoring sampling and analysis frequency has not been established for this CCR unit; therefore, no demonstration or certification is applicable.

### 2.3.5.2 40 CFR § 257.94(e)(2) – Detection Monitoring Alternate Source Demonstration

The owner or operator may demonstrate that a source other than the CCR unit caused the statistically significant increase over background levels for a constituent or that the statistically significant increase resulted from error in sampling, analysis, statistical evaluation, or natural variation in groundwater quality. The owner or operator must complete the written demonstration within 90 days of detecting a statistically significant increase over background levels to include obtaining a certification from a qualified professional engineer or approval from the Participating State Director or approval from EPA where EPA is the permitting authority verifying the accuracy of the information in the report verifying the accuracy of the information in the report. If a successful demonstration is completed within the 90-day period, the owner or operator of the CCR unit may continue with a detection monitoring program under this section. If a successful demonstration is not completed within the 90-day period, the owner or operator of the CCR unit must initiate an assessment monitoring program as required under § 257.95. The owner or operator must also include the demonstration in the annual groundwater monitoring and corrective action report required by § 257.90(e), in addition to the certification by a qualified professional engineer or approval from the Participating State Director or approval from EPA where EPA is the permitting authority.

No alternate source demonstration or certification was required in 2023; therefore, no demonstration or certification is applicable.

### 2.3.5.3 40 CFR § 257.95(c)(3) – Demonstration for Alternative Assessment Monitoring Frequency

The owner or operator must obtain a certification from a qualified professional engineer or approval from the Participating State Director or approval from EPA where EPA is the permitting authority stating that the demonstration for an alternative groundwater sampling and analysis frequency meets the requirements of this section. The owner or operator must include the demonstration providing the basis for the alternative monitoring frequency and the certification by a qualified professional engineer or the approval from the Participating State Director or approval from EPA where EPA is the permitting authority in the annual groundwater monitoring and corrective action report required by § 257.90(e).



The 847 Landfill remains in detection monitoring and an alternative groundwater assessment monitoring sampling and analysis frequency has not been established for this CCR unit; therefore, no demonstration or certification is applicable.

### 2.3.5.4 40 CFR § 257.95(d)(3) – Assessment Monitoring Concentrations and Groundwater Protection Standards

Include the recorded concentrations required by paragraph (d)(1) of this section, identify the background concentrations established under § 257.94(b), and identify the groundwater protection standards established under paragraph (d)(2) of this section in the annual groundwater monitoring and corrective action report required by § 257.90(e).

The 847 Landfill remains in detection monitoring, and no assessment monitoring samples were collected or analyzed in 2023. Consequently, Evergy is not required to establish groundwater protection standards for this CCR unit, and this criterion is not applicable.

### 2.3.5.5 40 CFR § 257.95(g)(3)(ii) – Assessment Monitoring Alternate Source Demonstration

Demonstrate that a source other than the CCR unit caused the contamination, or that the statistically significant increase resulted from error in sampling, analysis, statistical evaluation, or natural variation in groundwater quality. Any such demonstration must be supported by a report that includes the factual or evidentiary basis for any conclusions and must be certified to be accurate by a qualified professional engineer or approval from the Participating State Director or approval from EPA where EPA is the permitting authority. If a successful demonstration is made, the owner or operator must continue monitoring in accordance with the assessment monitoring program pursuant to this section, and may return to detection monitoring if the constituents in appendices III and IV to this part are at or below background as specified in paragraph (e) of this section. The owner or operator must also include the demonstration in the annual groundwater monitoring and corrective action report required by § 257.90(e), in addition to the certification by a qualified professional engineer or the approval from the Participating State Director or approval from EPA where EPA is the permitting authority.

No assessment monitoring alternate source demonstration or certification was required in 2023. The 847 Landfill remained in detection monitoring during 2023.

### 2.3.5.6 40 CFR § 257.96(a) – Demonstration for Additional Time for Assessment of Corrective Measures

Within 90 days of finding that any constituent listed in Appendix IV to this part has been detected at a statistically significant level exceeding the groundwater protection standard defined under § 257.95(h), or immediately upon detection of a release from a CCR unit, the owner or operator must initiate an assessment of corrective measures to prevent further releases, to remediate any releases and to restore affected area to original conditions. The assessment of corrective measures must be completed within 90 days, unless the owner or operator demonstrates the need for additional time to complete the assessment of corrective measures due to site-specific conditions or circumstances. The owner or operator must obtain a certification from a qualified professional engineer or approval from



the Participating State Director or approval from EPA where EPA is the permitting authority attesting that the demonstration is accurate. The 90-day deadline to complete the assessment of corrective measures may be extended for no longer than 60 days. The owner or operator must also include the demonstration in the annual groundwater monitoring and corrective action report required by § 257.90(e), in addition to the certification by a qualified professional engineer or the approval from the Participating State Director or approval from EPA where EPA is the permitting authority.

No assessment of corrective measures was required to be initiated in 2023; therefore, no demonstration or certification is applicable for this unit.



**TABLE** 

### **TABLE I**

### **SUMMARY OF ANALYTICAL RESULTS - 2023 DETECTION MONITORING**

EVERGY KANSAS CENTRAL, INC.

LAWRENCE ENERGY CENTER 847 LANDFILL

LAWRENCE, KANSAS

Location		Upgra	dient		Downgradient										
Location	MW-32		MW-35				MW-31R	MW-33		MW-34					
Measure Point (TOC)	861.96		862.52				857.67	85!	5.44	871.96					
Sample Name	MW-32-030823	MW-32-090723	MW-35-030823	MW-35-090723	MW-31R-030823	DUP01-LEC LF-030823	MW-31R-042723	MW-31R-090723	LEC 847LF-DUP-090723	MW-33-030823	MW-33-090723	MW-34-030823	MW-34-090723		
Sample Date	3/8/2023	09/07/2023	03/08/2023	09/07/2023	03/08/2023	03/08/2023	04/27/2023	09/07/2023	09/07/2023	03/08/2023	09/07/2023	03/08/2023	09/07/2023		
Final Lab Report Date	4/25/2023	9/25/2023	4/25/2023	9/25/2023	4/25/2023	4/25/2023	5/9/2023	9/25/2023	9/25/2023	4/25/2023	9/25/2023	4/25/2023	9/25/2023		
Final Lab Report Revision Date	N/A	11/21/2023	N/A	11/21/2023	N/A	N/A	5/15/2023	11/21/2023	11/21/2023	N/A	11/21/2023	N/A	11/21/2023		
Lab Data Reviewed and Accepted	5/30/2023	12/19/2023	5/30/2023	12/19/2023	5/30/2023	5/30/2023	5/30/2023	12/19/2023	12/19/2023	5/30/2023	12/19/2023	5/30/2023	12/19/2023		
Depth to Water (ft btoc)	46.45	47.10	48.80	53.30	42.66	-	42.34	43.38	43.38	40.32	41.19	56.69	57.36		
Temperature (Deg C)	12.61	20.48	12.80	20.56	12.61	-	13.55	24.64	-	12.35	18.67	11.80	24.75		
Conductivity (μS/cm)	924	799	3,520	28,100	4,480	-	8,630	3,200	-	1,940	12,300	1,750	14,700		
Turbidity (NTU)	0.0	0.0	1.1	4.5	0.0	-	0.0	0.0	-	0.0	0.0	0.0	0.0		
Dissolved Oxygen, Field (mg/L)	0.00	0.00	0.54	0.00	0.00	-	1.05	0.00	-	0.56	0.00	1.05	0.00		
ORP, Field (mV)	-164	-101	-269	-88	-193	=	-129	-179	-	-277	-129	-302	-279		
pH, Field (su)	7.63	7.52	7.5	7.22	7.45	=	6.76	7.34	-	7.57	7.34	8.07	7.64		
Boron, Total (mg/L)	0.17	0.18	1.6	1.7	0.43	0.46	0.15	0.47	0.44	1.4	1.6	1.9	1.9		
Calcium, Total (mg/L)	59.5	63.4	491	515	204	208	158	220	217	244	265	195	203		
Chloride (mg/L)	105	95.6	13,700	13,400	3,490	3,770	2,060	3,080	3,650	6,990	6,950	6,320	6,310		
Fluoride (mg/L)	< 0.20	0.24	< 0.40	< 0.20	6.5	8.7	< 0.20	< 0.20	< 0.20	< 0.40	< 0.20	< 0.40	< 0.20		
Sulfate (mg/L)	5.9	5.9	566	287	157	171	30.3	98.7	107	290	606	429	508		
pH (su)	7.6	7.4	7.0	7.0	7.2	7.2	7.0	7.0	7.1	7.2	7.3	7.5	7.4		
TDS (mg/L)	544	526	27,600	28,200	2,960	5,480	2,820	7,740	2,590	13,500	13,600	13,200	12,800		

#### Notes:

**Bold value:** Detection above laboratory reporting limit.

 $\mu S/cm$  = micro Siemens per centimeter

Deg C = degrees Celsius

ft btoc = feet below top of casing

mg/L = milligrams per liter

mV = millivolt

NTU = Nephelometric Turbidity Unit

ORP = oxidation reduction potential

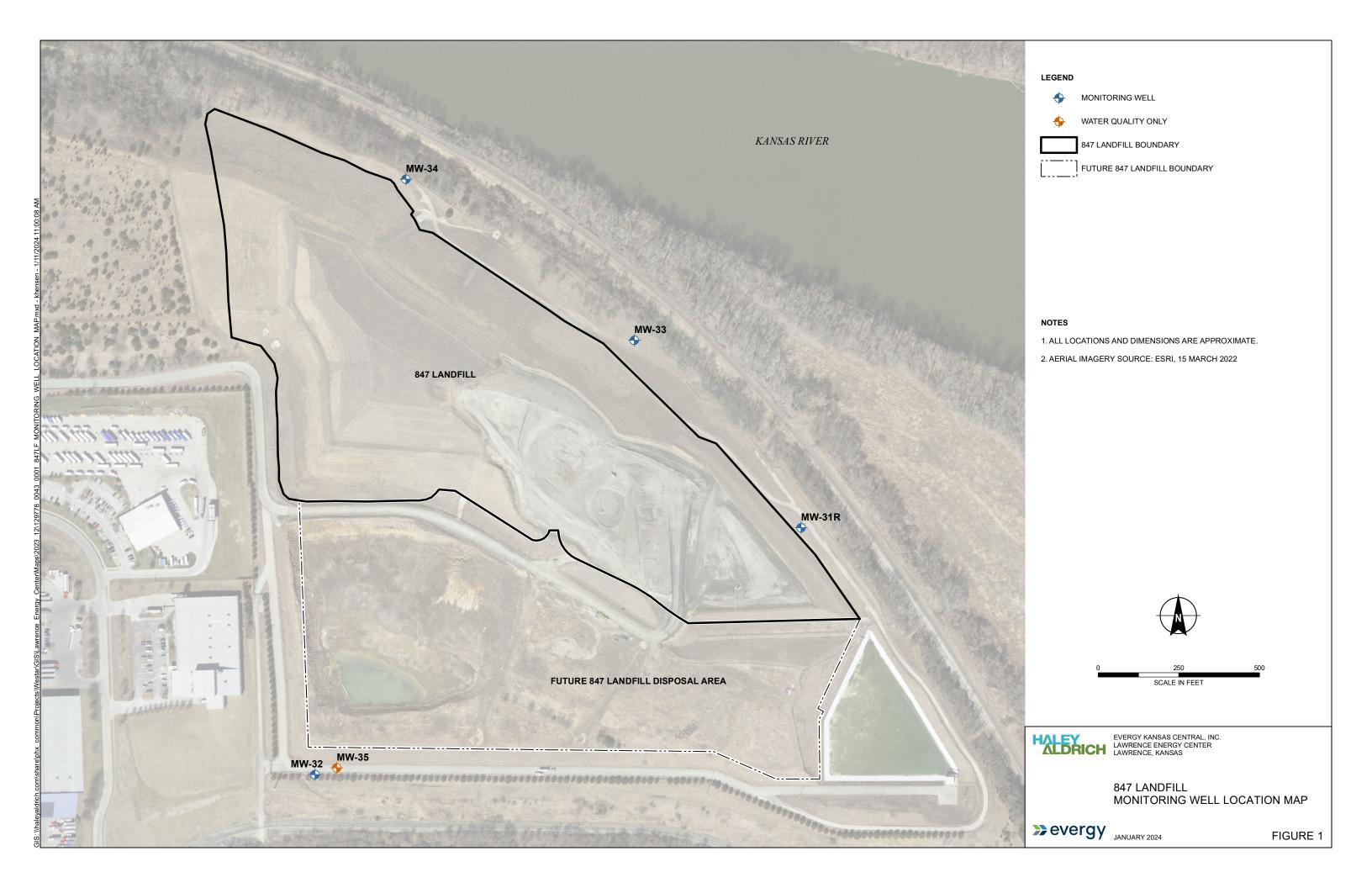
su = standard unit

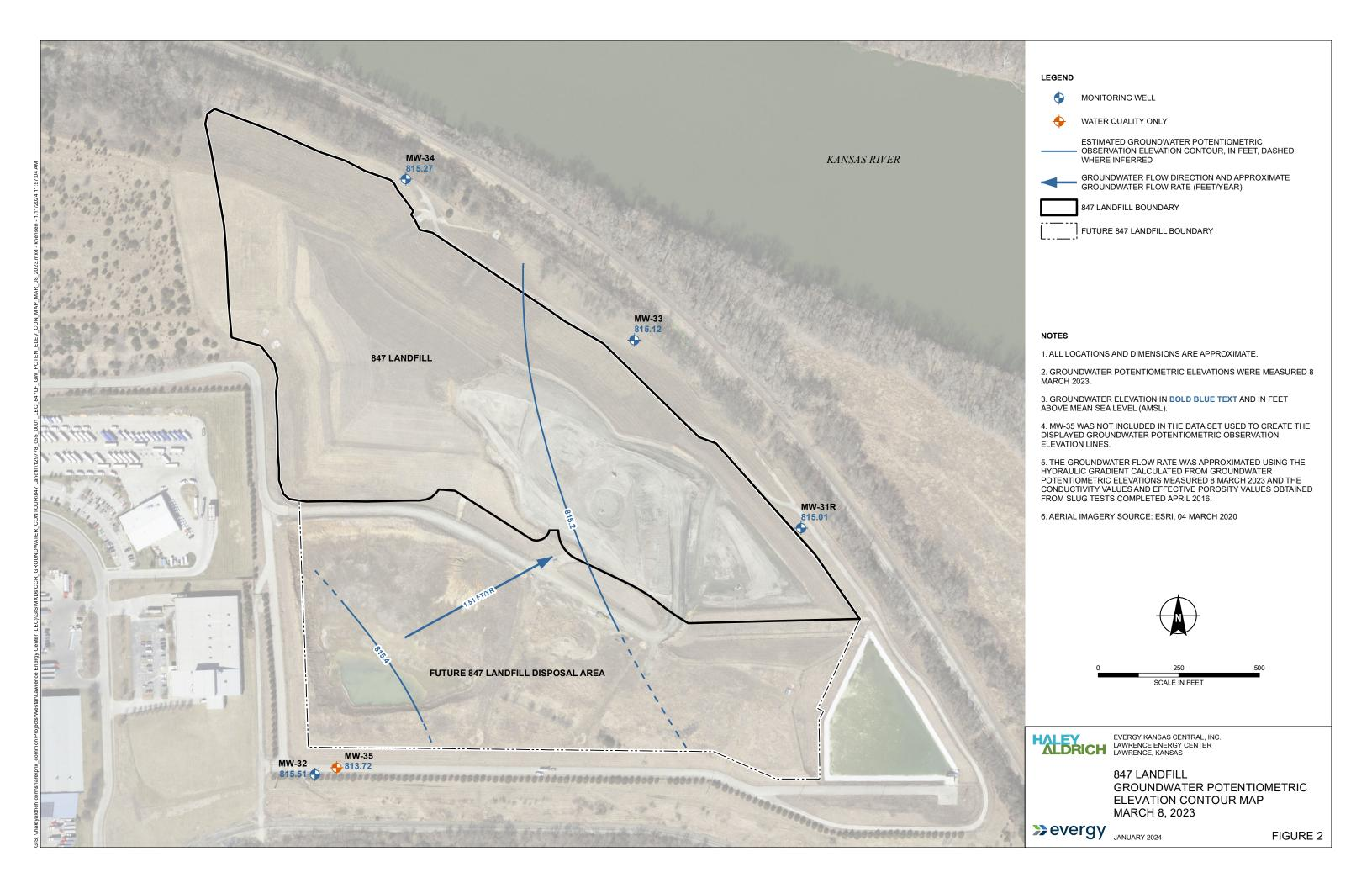
TDS = total dissolved solids

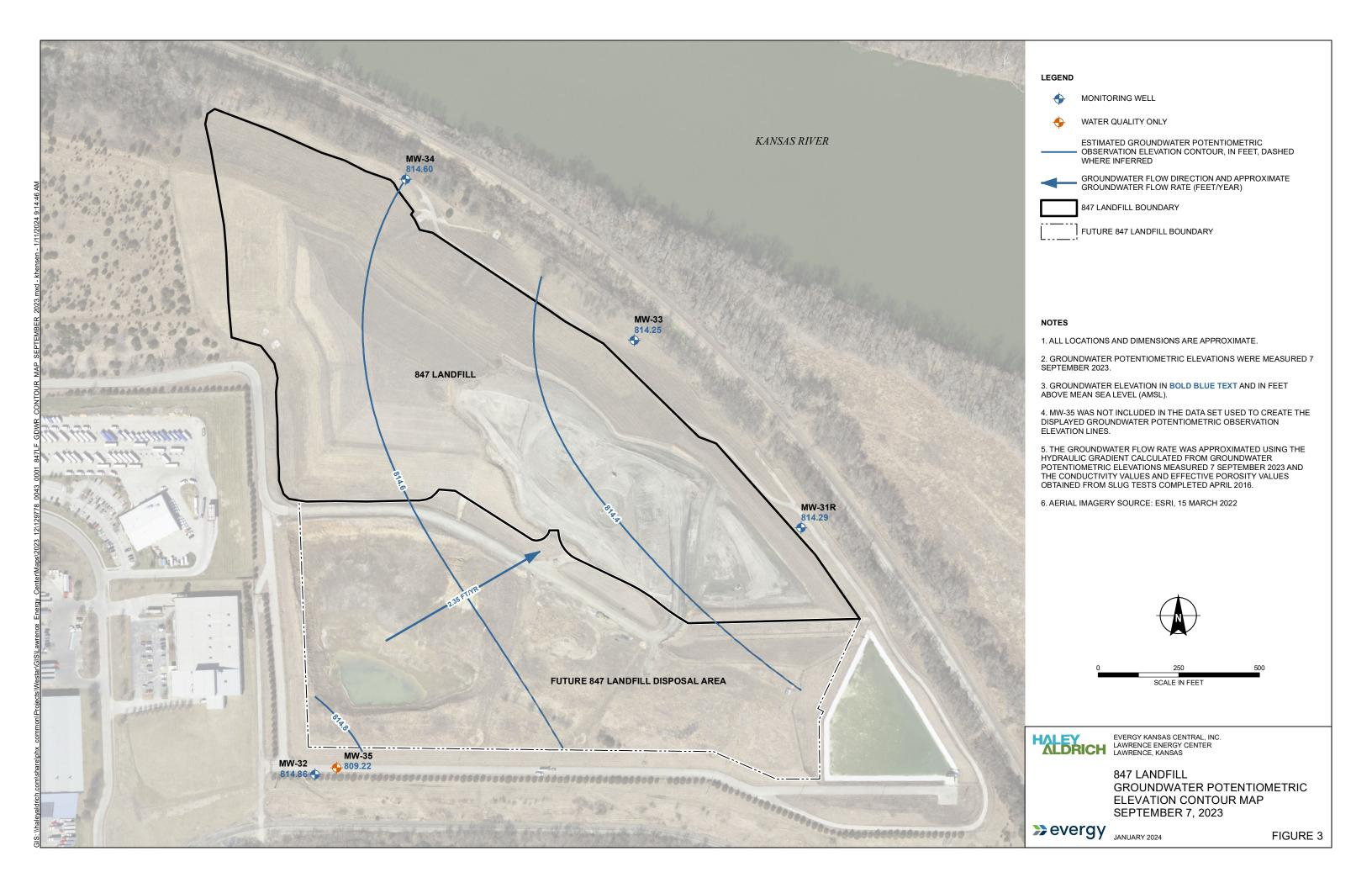
TOC = top of casing



### **FIGURES**







**ATTACHMENT 1 Statistical Analyses** 

# ATTACHMENT 1-1 September 2022 Semi-Annual Groundwater Assessment Monitoring Data Statistical Evaluation



HALEY & ALDRICH, INC. 6500 Rockside Road Suite 200 Cleveland, OH 44131 216.739.0555

#### **TECHNICAL MEMORANDUM**

January 31, 2024 File No. 129778-049

TO: Evergy Kansas Central, Inc.

Jared Morrison – Director, Water and Waste Programs

FROM: Haley & Aldrich, Inc.

Steven F. Putrich, P.E., Principal Consultant – Engineering Principal Mark Nicholls, P.G., Senior Associate – Senior Hydrogeologist

SUBJECT: September 2022 Semi-Annual Groundwater Detection Monitoring Data

Statistical Evaluation

Completed February 1, 2023 Lawrence Energy Center

847 Landfill

Pursuant to Title 40 Code of Federal Regulations (40 CFR) §§ 257.93 and 257.94 (Rule), this memorandum summarizes the statistical evaluation of the analytical results for the **September 2022** semi-annual detection monitoring groundwater sampling event for the Lawrence Energy Center (LEC) 847 Landfill. This semi-annual detection monitoring groundwater sampling event was completed on **September 9, 2022**, with laboratory results received and validated on **November 4, 2022**.

The statistical evaluation discussed in this memorandum was conducted to determine if Appendix III groundwater monitoring constituents have been detected in downgradient wells at concentrations that represent a statistically significant increase (SSI) above background or upgradient wells consistent with the requirements in 40 CFR § 257.94.

### **Statistical Evaluation of Appendix III Constituents**

The Rule provides four specific options for statistical evaluation of groundwater quality data collected at the coal combustion residual (CCR) unit (40 CFR § 257.93(f)(1-4)). One statistical method used for these evaluations, the prediction limit (PL) method, was certified by Haley & Aldrich, Inc. on April 17, 2019. The PL method, as determined applicable for this sampling event, was used to evaluate potential SSIs above background. Background levels for each constituent listed in Appendix III (boron, calcium, chloride, fluoride, pH, sulfate, and total dissolved solids) were computed as upper prediction limits (UPL), considering one future observation, and a minimum 95 percent confidence coefficient. The most recent groundwater sampling event from each compliance well was compared to the corresponding background PL to determine if a SSI existed.

Evergy Kansas Central, Inc. January 31, 2024 Page 2

#### STATISTICAL EVALUATION

Either an interwell or intrawell evaluation was used to complete the statistical evaluation of the referenced data set. Interwell evaluation compares the most recent values from downgradient compliance wells against a background dataset composed of upgradient well data (MW-32 and MW-35), and the intrawell evaluation compares the most recent values from each compliance well against a background dataset composed of its own historical data.

A PL procedure is one in which a concentration limit for each constituent is established from the distribution of the background data, with a specified confidence level (e.g., 95 percent). The upper endpoint of a concentration limit is called the UPL. Depending on the background data distribution, parametric or non-parametric PL procedures are used to evaluate groundwater monitoring data using this method. Parametric PLs utilize normally distributed data or normalized data via a transformation of the sample background data used to construct the limit. If the data are non-normal and a transformation is not indicated, non-parametric procedures (order statistics or bootstrap methods) are used to calculate the PL. If all the background data are non-detect, a maximum reporting limit may serve as an appropriate UPL.

The statistical evaluation was conducted using the background dataset for all Appendix III constituents. The UPLs were calculated from the background well dataset using Chemstat software after testing for outlier sample results that would warrant removal from the dataset based on likely error in sampling or measurement. Both visual and statistical outlier tests for the background data were performed using Chemstat and U.S. Environmental Protection Agency's ProUCL 5.1 software, and a visual inspection of the data was performed using box plots and distribution plots for the downgradient sample data. No sample data were identified as outliers that warranted removal from the dataset.

### **BACKGROUND DISTRIBUTIONS**

The groundwater analytical results for each sampling event from the background sample locations MW-32 and MW-35 (for interwell evaluation) were combined to calculate the UPL for each Appendix III constituent. The variability and distribution of the pooled dataset were evaluated to determine the method for UPL calculation. Per the document, *Statistical Analysis of Groundwater Monitoring Data at RCRA Facilities, Unified Guidance, March 2009,* background concentrations were updated based on statistical evaluation of analytical results collected through **September 2022** for **interwell evaluation**. Background concentrations were updated through **September 2021** for **intrawell evaluation**.

### **RESULTS OF APPENDIX III DOWNGRADIENT STATISTICAL COMPARISONS**

The sample concentrations from the downgradient wells for each of the Appendix III constituents from the **September 2022** semi-annual detection monitoring sampling event were compared to their respective background PLs (Table I). A sample concentration greater than the background UPL is considered to represent a SSI. Based on previous compliance sampling events, statistical evaluations, and associated alternative source demonstrations, an intrawell comparison is utilized for MW-34 for boron statistical evaluations. Interwell comparisons are being utilized for all other well and constituent



Evergy Kansas Central, Inc. January 31, 2024 Page 3

evaluations. The results of the groundwater assessment monitoring statistical evaluation are provided in Table I. Based on this statistical evaluation of groundwater sampling data collected in September 2022, no SSIs above background PLs occurred at the LEC 847 Landfill.

### Attachments:

Table I – Summary of Semi-Annual Detection Groundwater Monitoring Statistical Evaluation



**TABLE** 

### **TABLE I**

### SUMMARY OF SEMI-ANNUAL DETECTION GROUNDWATER MONITORING STATISTICAL EVALUATION

SEPTEMBER 2022 SAMPLING EVENT LAWRENCE ENERGY CENTER - 847 LANDFILL

LAWRENCE, KANSAS

													Inter-well	Analysis	Intra-well A	ra-well Analysis	
Location Id	Frequency of Detection	Percent Non-Detects	Range of Non-Detect	Maximum Detect	Variance	Standard Deviation	Coefficient of Variance	Outlier Presence	Outlier Removed	Trend	Distribution Well	September 2022 Concentration (mg/L)	Background Limits <sup>1</sup> (UPL) mg/L	SSI	Background Limit <sup>2</sup> (UPL) mg/L	SSI	
								CCR App	endix-III: Bor	on, Total (mg/L							
MW-32 (upgradient)	18/18	0%	-	0.2	0.00006233	0.007895	0.04369	No	No	Stable		0.17	2.050				
MW-35 (upgradient)	18/18	0%	-	2.05	0.0174	0.1319	0.07219	No	No	Stable		1.8	2.030				
MW-31R	18/18	0%	-	0.75	0.01032	0.1016	0.1641	Yes	No	Stable	Normal	0.55		No			
MW-33	18/18	0%	-	1.7	0.008962	0.09467	0.05907	No	No	Decreasing	Normal	1.5		No			
MW-34	18/18	0%	-	2.2	0.01521	0.1233	0.06127	Yes	No	Stable	Normal	2.0			2.479	No	
								CCR Appe	ndix-III: Calci	um, Total (mg/	L)						
MW-32 (upgradient)	18/18	0%	-	66.6	6.012	2.452	0.04128	Yes	No	Stable		57.3	F.C.4				
MW-35 (upgradient)	18/18	0%	-	564	1313	36.24	0.07078	Yes	No	Stable		521	564				
MW-31R	18/18	0%	-	275	533	23.09	0.1012	No	No	Stable	Normal	237		No			
MW-33	18/18	0%	-	267	164.6	12.83	0.05146	No	No	Stable	Normal	242		No			
MW-34	18/18	0%	-	243	260.4	16.14	0.07499	No	No	Decreasing	Normal	191		No			
-	-, -					-			pendix-III: Cl	nloride (mg/L)		-		-			
MW-32 (upgradient)	18/18	0%	-	113	46.91	6.849	0.0684	No	No	Increasing		101					
MW-35 (upgradient)	18/18	0%	_	26600	10360000	3218	0.2121	Yes	No	Increasing		17,200	26600				
MW-31R	17/18	6%	1-1	5210	1124000	1060	0.2725	Yes	Yes	Stable	Normal	4,050		No			
MW-33	18/18	0%	1-1	9200	591400	769	0.1037	No	No	Stable	Normal	9,200		No			
MW-34	18/18	0%	_	9710	863000	929	0.1037	Yes	No	Stable	Normal	9,710		No			
10100-24	10/10	070		3710	803000	323	0.1447	I.	l	uoride (mg/L)	Normal	3,710		110			
MW-32 (upgradient)	13/18	28%	0.2-0.2	0.38	0.002332	0.04829	0.1971	Yes	No No	Stable		< 0.20					
	3/18	83%	0.1-0.2	1.7	0.3053	0.5525	1.362	No	No	Stable		< 0.20	1.7				
MW-35 (upgradient)	11/18										Name			Vaa			
MW-31R		39%	0.2-0.2	0.73	0.03543	0.1882	0.5072	No	No	Decreasing	Normal	< 0.20		Yes			
MW-33	9/18	50%	0.2-0.2	1.5	0.2748	0.5243	0.8242	No	No	Stable	Non-parametric	< 0.20		Yes	2.22	N1 -	
MW-34	13/18	28%	0.2-0.2	1.9	0.4281	0.6543	0.6245	No	No	Decreasing	Normal	< 0.20			3.33	No	
	10/10			I					Appendix-III: ¡								
MW-32 (upgradient)	18/18	0%	-	7.9	0.0284	0.1685	0.02229	No	No	Stable		7.9	8.23				
MW-35 (upgradient)	18/18	0%	-	7.5	0.01703	0.1305	0.01814	No	No	Stable		7.5					
MW-31R	18/18	0%	-	7.5	0.01324	0.115	0.01572	No	No	Stable	Normal	7.5		No			
MW-33	18/18	0%	-	7.8	0.02487	0.1577	0.0212	Yes	No	Stable	Non-parametric	7.6		No			
MW-34	18/18	0%	-	7.9	0.02879	0.1697	0.02234	No	No	Decreasing	Normal	7.7		No			
				1				CCR A	ppendix-III: S	ulfate (mg/L)							
MW-32 (upgradient)	18/18	0%	-	9.1	0.8991	0.9482	0.1385	No	No	Decreasing		5.9	666				
MW-35 (upgradient)	18/18	0%	-	666	1496	38.68	0.06265	Yes	No	Stable		620	000				
MW-31R	18/18	0%	-	187	841.2	29	0.192	No	No	Stable	Normal	186		No			
MW-33	18/18	0%	-	462	2471	49.71	0.1612	Yes	No	Decreasing	Non-parametric	268		No			
MW-34	18/18	0%	-	561	2712	52.08	0.1133	No	No	Stable	Normal	409		No			
							CCR	Appendix-III	: Total Dissol	ved Solids (TDS	) (mg/L)						
MW-32 (upgradient)	18/18	0%	-	531	396	19.9	0.03985	No	No	Increasing		531	20000				
MW-35 (upgradient)	18/18	0%	-	28800	35670000	5972	0.2445	Yes	No	Increasing		27,900	28800				
MW-31R	18/18	0%	-	9270	1289000	1135	0.1545	No	No	Stable	Normal	8,380		No			
MW-33	18/18	0%	-	14100	1218000	1104	0.08648	Yes	No	Stable	Normal	14,100		No			
	18/18	- * -				2363						,					

### Notes:

CCR = coal combustion residuals

mg/L = milligrams per Liter

SSI = statistically significant increase

SU = standard unit

UPL = upper prediction limits



<sup>&</sup>lt;sup>1</sup> Interwell background data collected from 08/16/2016 through 09/09/2022

<sup>&</sup>lt;sup>2</sup> Intrawell background data collected from 08/16/2016 through 09/15/2021

## ATTACHMENT 1-2 March 2023 Semi-Annual Groundwater Assessment Monitoring Data Statistical Evaluation



HALEY & ALDRICH, INC. 6500 Rockside Road Suite 200 Cleveland, OH 44131 216.739.0555

#### **TECHNICAL MEMORANDUM**

January 31, 2024 File No. 129778-049

TO: Evergy Kansas Central, Inc.

Jared Morrison – Director, Water and Waste Programs

FROM: Haley & Aldrich, Inc.

Steven F. Putrich, P.E., Principal Consultant – Engineering Principal Mark Nicholls, P.G., Senior Associate – Senior Hydrogeologist

SUBJECT: March 2023 Semi-Annual Groundwater Detection Monitoring Data

Statistical Evaluation

Completed July 21, 2023

Lawrence Energy Center

847 Landfill

Pursuant to Title 40 Code of Federal Regulations (40 CFR) §§ 257.93 and 257.94 (Rule), this memorandum summarizes the statistical evaluation of the analytical results for the **March 2023** semi-annual detection monitoring groundwater sampling event for the Lawrence Energy Center (LEC) 847 Landfill. This semi-annual detection monitoring groundwater sampling event was completed on **March 8, 2023**. Well MW-31R was resampled on April 27, 2023, to confirm the fluoride analytical concentration collected on March 8, 2023; the result was revised. All laboratory results were received and validated on **May 30, 2023**.

The statistical evaluation discussed in this memorandum was conducted to determine if Appendix III groundwater monitoring constituents have been detected in downgradient wells at concentrations that represent a statistically significant increase (SSI) above background or upgradient wells consistent with the requirements in 40 CFR § 257.94.

### **Statistical Evaluation of Appendix III Constituents**

The Rule provides four specific options for statistical evaluation of groundwater quality data collected at the coal combustion residual (CCR) unit (40 CFR § 257.93(f)(1-4)). One statistical method used for these evaluations, the prediction limit (PL) method, was certified by Haley & Aldrich, Inc. on April 17, 2019. The PL method, as determined applicable for this sampling event, was used to evaluate potential SSIs above background. Background levels for each constituent listed in Appendix III (boron, calcium, chloride, fluoride, pH, sulfate, and total dissolved solids) were computed as upper prediction limits (UPL), considering one future observation, and a minimum 95 percent confidence coefficient. The most

Evergy Kansas Central, Inc. January 31, 2024 Page 2

recent groundwater sampling event from each compliance well was compared to the corresponding background PL to determine if a SSI existed.

#### STATISTICAL EVALUATION

Either an interwell or intrawell evaluation was used to complete the statistical evaluation of the referenced data set. Interwell evaluation compares the most recent values from downgradient compliance wells against a background dataset composed of upgradient well data (MW-32 and MW-35), and the intrawell evaluation compares the most recent values from each compliance well against a background dataset composed of its own historical data.

A PL procedure is one in which a concentration limit for each constituent is established from the distribution of the background data, with a specified confidence level (e.g., 95 percent). The upper endpoint of a concentration limit is called the UPL. Depending on the background data distribution, parametric or non-parametric PL procedures are used to evaluate groundwater monitoring data using this method. Parametric PLs utilize normally distributed data or normalized data via a transformation of the sample background data used to construct the limit. If the data are non-normal and a transformation is not indicated, non-parametric procedures (order statistics or bootstrap methods) are used to calculate the PL. If all the background data are non-detect, a maximum reporting limit may serve as an appropriate UPL.

The statistical evaluation was conducted using the background dataset for all Appendix III constituents. The UPLs were calculated from the background well dataset using Chemstat software after testing for outlier sample results that would warrant removal from the dataset based on likely error in sampling or measurement. Both visual and statistical outlier tests for the background data were performed using Chemstat and U.S. Environmental Protection Agency's ProUCL 5.1 software, and a visual inspection of the data was performed using box plots and distribution plots for the downgradient sample data. No sample data were identified as outliers that warranted removal from the dataset.

#### **BACKGROUND DISTRIBUTIONS**

The groundwater analytical results for each sampling event from the background sample locations MW-32 and MW-35 (for interwell evaluation) were combined to calculate the UPL for each Appendix III constituent. The variability and distribution of the pooled dataset were evaluated to determine the method for UPL calculation. Per the document, *Statistical Analysis of Groundwater Monitoring Data at RCRA Facilities, Unified Guidance, March 2009*, background concentrations were updated based on statistical evaluation of analytical results collected through **September 2022** for **interwell evaluation**. Background concentrations were updated through **September 2021** for **intrawell evaluation**.



Evergy Kansas Central, Inc. January 31, 2024 Page 3

### **RESULTS OF APPENDIX III DOWNGRADIENT STATISTICAL COMPARISONS**

The sample concentrations from the downgradient wells for each of the Appendix III constituents from the March 2023 semi-annual detection monitoring sampling event were compared to their respective background PLs (Table I). A sample concentration greater than the background UPL is considered to represent a SSI. Based on previous compliance sampling events, statistical evaluations, and associated alternative source demonstrations, an intrawell comparison is utilized for MW-34 for boron statistical evaluations. Interwell comparisons are being utilized for all other well and constituent evaluations. The results of the groundwater assessment monitoring statistical evaluation are provided in Table I. Based on this statistical evaluation of groundwater sampling data collected in March 2023, no SSIs above background PLs occurred at the LEC 847 Landfill.

#### Attachments:

Table I – Summary of Semi-Annual Detection Groundwater Monitoring Statistical Evaluation



**TABLE** 

### **TABLE I**

### SUMMARY OF SEMI-ANNUAL DETECTION GROUNDWATER MONITORING STATISTICAL EVALUATION

MARCH 2023 SAMPLING EVENT LAWRENCE ENERGY CENTER 847 LANDFILL LAWRENCE, KANSAS

													•	Intrawell An	
Frequency of Detection	Percent Non-Detects	Range of Non-Detect	Maximum Detect	Variance	Standard Deviation	Coefficient of Variance	Outlier Presence	Outlier Removed	Trend	Distribution Well	March 2023 Concentration (mg/L)	Background Limits <sup>1</sup> (UPL) mg/L	SSI	Background Limits <sup>2</sup> (UPL) mg/L	SSI
						CCR Appendix-III	: Boron, Tota	l (mg/L)						,	
19/19	0%	-	0.2	0.00006492	0.008057	0.04472	No	No	Stable	Non parametric	0.17	3.050			
19/19	0%	-	2.05	0.01915	0.1384	0.07623	No	No	Stable	Non-parametric	1.6	2.030			
19/19	0%	-	0.75	0.02133	0.146	0.2457	Yes	No	Stable	Normal	0.43		No		
19/19	0%	-	1.7	0.01063	0.1031	0.06475	No	No	Decreasing	Normal	1.4		No		
19/19	0%	-	2.2	0.01503	0.1226	0.0611	Yes	No	Stable	Normal	1.9		No	2.479	No
						CCR Appendix-III:	Calcium, Tota	al (mg/L)		1					
19/19	0%	-	66.6	5.679	2.383	0.04011	Yes	No	Stable	Non-parametric	59.5	564			
19/19	0%	-	564	1263	35.54	0.06958	Yes	No	Stable	rton parametrio	491	50.			
19/19	0%	-	275	762.9	27.62	0.123	No	No	Stable	Normal	204		No		
19/19	0%	-	267	156.9	12.53	0.0503	No	No	Stable	Normal	244		No		
19/19	0%	-	243	267.3	16.35	0.07636	No	No	Decreasing	Normal	195		No		
						CCR Appendix-	·III: Chloride (	mg/L)							
19/19	0%	-	113	45.55	6.749	0.06723	No	No	Increasing	Non-narametric	105	26600			
19/19	0%	-	26600	9897000	3146	0.2084	Yes	No	Increasing	Non parametric	13,700	20000			
18/19	5%	1-1	5210	1238000	1113	0.2932	Yes	No	Stable	Normal	3,490		No		
19/19	0%	-	9200	568000	753.7	0.102	No	No	Stable	Normal	6,990		No		
19/19	0%	-	9710	815600	903.1	0.1408	Yes	No	Stable	Normal	6,320		No		
						CCR Appendix	-III: Fluoride (	mg/L)							
13/19	32%	0.2-0.2	0.38	0.002309	0.04806	0.1981	Yes	No	Stable	Non parametric	< 0.20	1.7			
3/19	84%	0.1-0.4	1.7	0.2883	0.5369	1.325	No	No	Stable	Non-parametric	< 0.40	1.7			
11/19	42%	0.2-0.2	0.73	0.03501	0.1871	0.5167	No	No	Decreasing	Normal	< 0.20		No		
9/19	53%	0.2-0.4	1.5	0.2625	0.5124	0.8215	No	No	Stable	Non-parametric	< 0.40		No		
13/19	32%	0.2-0.4	1.9	0.4264	0.653	0.6442	No	No	Decreasing	Normal	< 0.40		No		
						CCR Appendi	x-III: pH (lab)	(SU)							
19/19	0%	-	7.9	0.0269	0.164	0.02169	No	No	Stable	Normal	7.6	9.22			
19/19	0%	-	7.5	0.01807	0.1344	0.01871	No	No	Stable	Normai	7.0	8.23			
19/19	0%	-	7.5	0.01778	0.1333	0.01826	No	No	Stable	Normal	7.2		No		
19/19	0%	-	7.8	0.02649	0.1628	0.02192	Yes	No	Stable	Non-parametric	7.2		No		
19/19	0%	-	7.9	0.02766	0.1663	0.02191	No	No	Decreasing	Normal	7.5		No		
						CCR Appendix	د-III: Sulfate (r	ng/L)							
19/19	0%	-	9.1	0.8961	0.9466	0.1393	No	No	Decreasing	Non noncontrio	5.9	666			
19/19	0%	-	666	1551	39.39	0.06408	Yes	No	Stable	Non-parametric	566	666			
19/19	0%	-	187	1562	39.52	0.2731	No	No	Stable	Normal	157		No		
19/19	0%	-	462	2352	48.49	0.1578	Yes	No	Decreasing	Non-parametric	290		No		
19/19	0%	-	561	2611	51.09	0.1116	No	No	Stable	Normal	429		No		
					CCR Ap	pendix-III: Total [	Dissolved Soli	ds (TDS) (mg/	L)						
19/19	0%	-	544	478.5	21.87	0.04359	No	No	Increasing	New regression	544	20000			
19/19	0%	-	28800	34220000	5850	0.2378	Yes	No	Increasing	Non-parametric	27,600	28800			
19/19	0%	-	9270	2295000	1515	0.2131	No	No	Stable	Normal	2,960		No		
19/19	0%	-	14100	1179000	1086	0.08483	Yes	No	Stable	Normal	13,500		No		
19/19	0%	-	14400	5487000	2342	0.2076	Yes	No	Increasing	Non-parametric	13,200		No		
	19/19 19/19 19/19 19/19 19/19 19/19 19/19 19/19 19/19 19/19 19/19 19/19 13/19 13/19 13/19 11/19 9/19 19/19 19/19 19/19 19/19 19/19 19/19 19/19 19/19 19/19 19/19 19/19 19/19 19/19 19/19 19/19 19/19 19/19 19/19 19/19	19/19 0% 19/19 0% 19/19 0% 19/19 0% 19/19 0% 19/19 0% 19/19 0% 19/19 0% 19/19 0% 19/19 0% 19/19 0% 19/19 0% 19/19 0% 19/19 0% 11/19 0%	19/19 0% - 19/19 0% - 19/19 0% - 19/19 0% - 19/19 0% - 19/19 0% - 19/19 0% - 19/19 0% - 19/19 0% - 19/19 0% - 19/19 0% - 19/19 0% - 19/19 0% - 19/19 0% - 11/19 0% - 11/19 0% - 11/19 0% - 11/19 0% - 11/19 0% - 11/19 0% - 11/19 0% - 11/19 0% - 11/19 42% 0.2-0.2 11/19 42% 0.2-0.4 11/19 42% 0.2-0.4 11/19 0% -	19/19         0%         -         0.2           19/19         0%         -         2.05           19/19         0%         -         0.75           19/19         0%         -         1.7           19/19         0%         -         2.2           19/19         0%         -         564           19/19         0%         -         267           19/19         0%         -         267           19/19         0%         -         267           19/19         0%         -         267           19/19         0%         -         267           19/19         0%         -         2660           18/19         5%         1-1         5210           19/19         0%         -         9200           19/19         0%         -         9710           13/19         32%         0.2-0.2         0.38           3/19         84%         0.1-0.4         1.7           11/19         42%         0.2-0.2         0.73           9/19         53%         0.2-0.4         1.5           13/19         32%         0.2-0	19/19         0%         -         0.2         0.00006492           19/19         0%         -         2.05         0.01915           19/19         0%         -         0.75         0.02133           19/19         0%         -         1.7         0.01063           19/19         0%         -         2.2         0.01503           19/19         0%         -         564         1263           19/19         0%         -         564         1263           19/19         0%         -         267         156.9           19/19         0%         -         267         156.9           19/19         0%         -         243         267.3           19/19         0%         -         243         267.3           19/19         0%         -         243         267.3           19/19         0%         -         243         267.3           19/19         0%         -         243         267.3           19/19         0%         -         26600         9897000           18/19         5%         1-1         5210         1238000           1	19/19 0% - 0.2 0.00006492 0.008057 19/19 0% - 2.05 0.01915 0.1384 19/19 0% - 0.75 0.02133 0.146 19/19 0% - 1.7 0.01063 0.1031 19/19 0% - 1.7 0.01063 0.1031 19/19 0% - 2.2 0.01503 0.1226  19/19 0% - 564 1263 35.54 19/19 0% - 564 1263 35.54 19/19 0% - 275 762.9 27.62 19/19 0% - 267 156.9 12.53 19/19 0% - 243 267.3 16.35  19/19 0% - 113 45.55 6.749 19/19 0% - 243 267.3 16.35  19/19 0% - 113 45.55 6.749 19/19 0% - 26600 9897000 3146 18/19 5% 1-1 5210 1238000 1113 19/19 0% - 9200 568000 753.7 19/19 0% - 9710 815600 903.1  13/19 32% 0.2-0.2 0.38 0.002309 0.04806 3/19 84% 0.1-0.4 1.7 0.2883 0.5369 11/19 42% 0.2-0.2 0.73 0.03501 0.1871 19/19 0% - 7.9 0.0269 0.164 19/19 0% - 7.9 0.0269 0.164 19/19 0% - 7.9 0.0269 0.164 19/19 0% - 7.8 0.02649 0.1628 19/19 0% - 7.8 0.02649 0.1628 19/19 0% - 7.9 0.02766 0.1663  19/19 0% - 187 1562 39.52 19/19 0% - 7.8 0.02649 0.1628 19/19 0% - 7.9 0.02766 0.1663	19/19	19/19	19/19	19/19	19/19		CRIAgendist: Boron, Total (mg/L)   CRIAgendist: Boron, Total (mg/L)		Section   Content   Cont

#### Notes:

CCR = coal combustion residuals

mg/L = milligrams per Liter

SSI = statistically significant increase

SU = standard unit

UPL = upper prediction limits



 $<sup>^{1}</sup>$  Interwell background data collected from 08/16/2016 through 09/09/2022.

<sup>&</sup>lt;sup>2</sup> Intrawell background data collected from 08/16/2016 through 09/15/2021.

## ATTACHMENT 2 Laboratory Analytical Reports

ATTACHMENT 2-1
March 2023 Semi-Annual Sampling Event
Laboratory Analytical Report





April 25, 2023

Jake Humphrey Evergy, Inc. 818 S Kansas Avenue Topeka, KS 66612

RE: Project: LEC 847 LF

Pace Project No.: 60423611

Dear Jake Humphrey:

Enclosed are the analytical results for sample(s) received by the laboratory on March 09, 2023. The results relate only to the samples included in this report. Results reported herein conform to the applicable TNI/NELAC Standards and the laboratory's Quality Manual, where applicable, unless otherwise noted in the body of the report.

The test results provided in this final report were generated by each of the following laboratories within the Pace Network:

• Pace Analytical Services - Kansas City

If you have any questions concerning this report, please feel free to contact me.

Sincerely,

Alice Spiller alice.spiller@pac

alice.spiller@pacelabs.com (913)599-5665

alice Spiller

PM Lab Management

**Enclosures** 

cc: Shelly Gomez, Evergy
Laura Hines, Evergy, Inc.
Shannon Hughes, Evergy
Adam Irvin, Evergy
Samantha Kaney, Haley & Aldrich
Adriana Sosa, Haley & Aldrich, Inc.
Andrew Watson, Haley & Aldrich







### **CERTIFICATIONS**

Project: LEC 847 LF Pace Project No.: 60423611

**Pace Analytical Services Kansas** 

9608 Loiret Boulevard, Lenexa, KS 66219

Missouri Inorganic Drinking Water Certification #: 10090

Arkansas Drinking Water

Arkansas Certification #: 22-031-0 Illinois Certification #: 2000302021-3

Iowa Certification #: 118

Kansas/NELAP Certification #: E-10116 Louisiana Certification #: 03055 Nevada Certification #: KS000212023-1 Oklahoma Certification #: 2022-057 Florida: Cert E871149 SEKS WET Texas Certification #: T104704407-21-15 Utah Certification #: KS000212022-12

Illinois Certification #: 004592

Kansas Field Laboratory Accreditation: # E-92587 Missouri SEKS Micro Certification: 10070

### **REPORT OF LABORATORY ANALYSIS**



# **SAMPLE SUMMARY**

Project: LEC 847 LF Pace Project No.: 60423611

Lab ID	Sample ID	Matrix	Date Collected	Date Received
60423611001	MW-31R-030823	Water	03/08/23 12:20	03/09/23 14:20
60423611002	MW-32-030823	Water	03/08/23 11:45	03/09/23 14:20
60423611003	MW-33-030823	Water	03/08/23 13:00	03/09/23 14:20
60423611004	MW-34-030823	Water	03/08/23 13:40	03/09/23 14:20
60423611005	MW-35-030823	Water	03/08/23 11:15	03/09/23 14:20
60423611006	DUP01-LEC LF-030823	Water	03/08/23 00:00	03/09/23 14:20



# **SAMPLE ANALYTE COUNT**

Project: LEC 847 LF Pace Project No.: 60423611

Lab ID	Sample ID	Method	Analysts	Analytes Reported	Laboratory
60423611001	MW-31R-030823	EPA 200.7	ALH	2	PASI-K
		SM 2540C	MLD	1	PASI-K
		SM 4500-H+B	RB	1	PASI-K
		EPA 300.0	CRN2	3	PASI-K
60423611002	MW-32-030823	EPA 200.7	ALH	2	PASI-K
		SM 2540C	MLD	1	PASI-K
		SM 4500-H+B	RB	1	PASI-K
		EPA 300.0	CRN2	3	PASI-K
0423611003	MW-33-030823	EPA 200.7	ALH	2	PASI-K
		SM 2540C	MLD	1	PASI-K
		SM 4500-H+B	RB	1	PASI-K
		EPA 300.0	CRN2	3	PASI-K
60423611004	MW-34-030823	EPA 200.7	ALH	2	PASI-K
		SM 2540C	MLD	1	PASI-K
		SM 4500-H+B	RB	1	PASI-K
		EPA 300.0	CRN2	3	PASI-K
0423611005	MW-35-030823	EPA 200.7	ALH	2	PASI-K
		SM 2540C	MLD	1	PASI-K
		SM 4500-H+B	RB	1	PASI-K
		EPA 300.0	CRN2	3	PASI-K
0423611006	DUP01-LEC LF-030823	EPA 200.7	ALH	2	PASI-K
		SM 2540C	MLD	1	PASI-K
		SM 4500-H+B	CRN2	1	PASI-K
		EPA 300.0	CRN2	3	PASI-K

PASI-K = Pace Analytical Services - Kansas City

(913)599-5665



## **PROJECT NARRATIVE**

Project: LEC 847 LF Pace Project No.: 60423611

Method: EPA 200.7

Description: 200.7 Metals, Total

Client: Evergy Kansas Central, Inc.

**Date:** April 25, 2023

## **General Information:**

6 samples were analyzed for EPA 200.7 by Pace Analytical Services Kansas City. All samples were received in acceptable condition with any exceptions noted below or on the chain-of custody and/or the sample condition upon receipt form (SCUR) attached at the end of this report.

#### **Hold Time:**

The samples were analyzed within the method required hold times with any exceptions noted below.

## **Sample Preparation:**

The samples were prepared in accordance with EPA 200.7 with any exceptions noted below.

## Initial Calibrations (including MS Tune as applicable):

All criteria were within method requirements with any exceptions noted below.

## **Continuing Calibration:**

All criteria were within method requirements with any exceptions noted below.

## Method Blank:

All analytes were below the report limit in the method blank, where applicable, with any exceptions noted below.

## **Laboratory Control Spike:**

All laboratory control spike compounds were within QC limits with any exceptions noted below.

## Matrix Spikes:

All percent recoveries and relative percent differences (RPDs) were within acceptance criteria with any exceptions noted below.

QC Batch: 835936

A matrix spike and/or matrix spike duplicate (MS/MSD) were performed on the following sample(s): 60423611001

M1: Matrix spike recovery exceeded QC limits. Batch accepted based on laboratory control sample (LCS) recovery.

- MS (Lab ID: 3315820)
  - Calcium

(913)599-5665



## **PROJECT NARRATIVE**

Project: LEC 847 LF Pace Project No.: 60423611

Method: SM 2540C

**Description:** 2540C Total Dissolved Solids **Client:** Evergy Kansas Central, Inc.

**Date:** April 25, 2023

## **General Information:**

6 samples were analyzed for SM 2540C by Pace Analytical Services Kansas City. All samples were received in acceptable condition with any exceptions noted below or on the chain-of custody and/or the sample condition upon receipt form (SCUR) attached at the end of this report.

#### **Hold Time:**

The samples were analyzed within the method required hold times with any exceptions noted below.

#### Method Blank:

All analytes were below the report limit in the method blank, where applicable, with any exceptions noted below.

# **Laboratory Control Spike:**

All laboratory control spike compounds were within QC limits with any exceptions noted below.

## Matrix Spikes:

All percent recoveries and relative percent differences (RPDs) were within acceptance criteria with any exceptions noted below.

# **Duplicate Sample:**

All duplicate sample results were within method acceptance criteria with any exceptions noted below.



## **PROJECT NARRATIVE**

Project: LEC 847 LF Pace Project No.: 60423611

Method: SM 4500-H+B

**Description:** 4500H+ pH, Electrometric **Client:** Evergy Kansas Central, Inc.

Date: April 25, 2023

## **General Information:**

6 samples were analyzed for SM 4500-H+B by Pace Analytical Services Kansas City. All samples were received in acceptable condition with any exceptions noted below or on the chain-of custody and/or the sample condition upon receipt form (SCUR) attached at the end of this report.

## **Hold Time:**

The samples were analyzed within the method required hold times with any exceptions noted below.

H6: Analysis initiated outside of the 15 minute EPA required holding time.

- DUP01-LEC LF-030823 (Lab ID: 60423611006)
- MW-31R-030823 (Lab ID: 60423611001)
- MW-32-030823 (Lab ID: 60423611002)
- MW-33-030823 (Lab ID: 60423611003)
- MW-34-030823 (Lab ID: 60423611004)
- MW-35-030823 (Lab ID: 60423611005)

## Method Blank:

All analytes were below the report limit in the method blank, where applicable, with any exceptions noted below.

# Laboratory Control Spike:

All laboratory control spike compounds were within QC limits with any exceptions noted below.

# Matrix Spikes:

All percent recoveries and relative percent differences (RPDs) were within acceptance criteria with any exceptions noted below.

## **Duplicate Sample:**

All duplicate sample results were within method acceptance criteria with any exceptions noted below.

(913)599-5665



## **PROJECT NARRATIVE**

Project: LEC 847 LF Pace Project No.: 60423611

Method: EPA 300.0

**Description:** 300.0 IC Anions 28 Days **Client:** Evergy Kansas Central, Inc.

**Date:** April 25, 2023

## **General Information:**

6 samples were analyzed for EPA 300.0 by Pace Analytical Services Kansas City. All samples were received in acceptable condition with any exceptions noted below or on the chain-of custody and/or the sample condition upon receipt form (SCUR) attached at the end of this report.

#### **Hold Time:**

The samples were analyzed within the method required hold times with any exceptions noted below.

#### Method Blank:

All analytes were below the report limit in the method blank, where applicable, with any exceptions noted below.

## **Laboratory Control Spike:**

All laboratory control spike compounds were within QC limits with any exceptions noted below.

## Matrix Spikes:

All percent recoveries and relative percent differences (RPDs) were within acceptance criteria with any exceptions noted below.

# **Additional Comments:**

**Analyte Comments:** 

QC Batch: 836868

D3: Sample was diluted due to the presence of high levels of non-target analytes or other matrix interference.

- MW-33-030823 (Lab ID: 60423611003)
  - Fluoride
- MW-34-030823 (Lab ID: 60423611004)
  - Fluoride
- MW-35-030823 (Lab ID: 60423611005)
  - Fluoride

This data package has been reviewed for quality and completeness and is approved for release.



Project: LEC 847 LF Pace Project No.: 60423611

Date: 04/25/2023 12:45 PM

Sample: MW-31R-030823	Lab ID: 604	123611001	Collected: 03/08/2	23 12:20	Received: 03	3/09/23 14:20 N	Matrix: Water	
Parameters	Results	Units	Report Limit	DF	Prepared	Analyzed	CAS No.	Qual
200.7 Metals, Total	Analytical Me	thod: EPA 20	0.7 Preparation Me	thod: EF	PA 200.7			
	Pace Analytic	al Services -	Kansas City					
Boron, Total Recoverable	0.43	mg/L	0.10	1	03/13/23 07:21	03/20/23 15:43	7440-42-8	
Calcium, Total Recoverable	204	mg/L	0.20	1	03/13/23 07:21	03/20/23 15:43	7440-70-2	M1
2540C Total Dissolved Solids	Analytical Me	thod: SM 254	0C					
	Pace Analytic	al Services -	Kansas City					
Total Dissolved Solids	2960	mg/L	200	1		03/13/23 14:54		
4500H+ pH, Electrometric	Analytical Me	thod: SM 450	0-H+B					
-	Pace Analytic	al Services -	Kansas City					
pH at 25 Degrees C	7.2	Std. Units	0.10	1		03/13/23 16:16		H6
300.0 IC Anions 28 Days	Analytical Me	thod: EPA 30	0.0					
•	Pace Analytic	al Services -	Kansas City					
Chloride	3490	mg/L	200	200		03/16/23 17:13	16887-00-6	
Fluoride	6.5	mg/L	0.20	1		03/16/23 16:59	16984-48-8	
Sulfate	157	mg/L	20.0	20		03/20/23 15:01	14808-79-8	



Project: LEC 847 LF Pace Project No.: 60423611

Date: 04/25/2023 12:45 PM

Sample: MW-32-030823	Lab ID: 604	123611002	Collected: (	03/08/2	3 11:45	Received: 03	3/09/23 14:20 N	Matrix: Water	·
Parameters	Results	Units	Report I	Limit	DF	Prepared	Analyzed	CAS No.	Qual
200.7 Metals, Total	Analytical Met Pace Analytic		00.7 Preparati Kansas City	ion Met	hod: EP	A 200.7			
Boron, Total Recoverable Calcium, Total Recoverable	0.17 59.5	mg/L mg/L		0.10 0.20	1 1	03/13/23 07:21 03/13/23 07:21	03/20/23 15:49 03/20/23 15:49		
2540C Total Dissolved Solids	Analytical Met Pace Analytic								
Total Dissolved Solids	544	mg/L		20.0	1		03/13/23 14:55		
4500H+ pH, Electrometric	Analytical Met Pace Analytic								
pH at 25 Degrees C	7.6	Std. Units	3	0.10	1		03/13/23 16:13		H6
300.0 IC Anions 28 Days	Analytical Met Pace Analytic								
Chloride Fluoride Sulfate	105 <0.20 5.9	mg/L mg/L mg/L		20.0 0.20 1.0	20 1 1		03/20/23 15:14 03/16/23 17:26 03/16/23 17:26	16984-48-8	



Project: LEC 847 LF Pace Project No.: 60423611

Date: 04/25/2023 12:45 PM

Sample: MW-33-030823	Lab ID: 604	123611003	Collected: 03/08/	23 13:00	Received: 03	3/09/23 14:20 N	/latrix: Water	
Parameters	Results	Units	Report Limit	DF	Prepared	Analyzed	CAS No.	Qual
200.7 Metals, Total	Analytical Met	thod: EPA 20	0.7 Preparation Me	thod: EF	PA 200.7			
	Pace Analytic	al Services -	Kansas City					
Boron, Total Recoverable	1.4	mg/L	0.10	1	03/13/23 07:21	03/20/23 15:51	7440-42-8	
Calcium, Total Recoverable	244	mg/L	0.20	1	03/13/23 07:21	03/20/23 15:51	7440-70-2	
2540C Total Dissolved Solids	Analytical Met	thod: SM 254	OC					
	Pace Analytic	al Services -	Kansas City					
Total Dissolved Solids	13500	mg/L	1000	1		03/13/23 14:55		
4500H+ pH, Electrometric	Analytical Met	thod: SM 450	0-H+B					
	Pace Analytic	al Services -	Kansas City					
pH at 25 Degrees C	7.2	Std. Units	0.10	1		03/13/23 16:23		H6
300.0 IC Anions 28 Days	Analytical Met	thod: EPA 30	0.0					
•	Pace Analytic	al Services -	Kansas City					
Chloride	6990	mg/L	2000	2000		03/20/23 15:41	16887-00-6	
Fluoride	<0.40	mg/L	0.40	2		03/22/23 01:52	16984-48-8	D3
Sulfate	290	mg/L	200	200		03/16/23 18:33	14808-79-8	



Project: LEC 847 LF Pace Project No.: 60423611

Date: 04/25/2023 12:45 PM

Sample: MW-34-030823	Lab ID: 604	423611004	Collected: 0	3/08/2	3 13:40	Received: 03	3/09/23 14:20 N	Matrix: Water	
Parameters	Results	Units	Report L	imit	DF	Prepared	Analyzed	CAS No.	Qual
200.7 Metals, Total	Analytical Me	thod: EPA 20	0.7 Preparation	on Met	hod: EP	A 200.7			
	Pace Analytic	al Services -	Kansas City						
Boron, Total Recoverable	1.9	mg/L		0.10	1	03/13/23 07:21	03/20/23 15:53	7440-42-8	
Calcium, Total Recoverable	195	mg/L		0.20	1	03/13/23 07:21	03/20/23 15:53	7440-70-2	
2540C Total Dissolved Solids	Analytical Me	thod: SM 25	40C						
	Pace Analytic	al Services -	Kansas City						
Total Dissolved Solids	13200	mg/L	,	1000	1		03/13/23 14:55		
4500H+ pH, Electrometric	Analytical Me	thod: SM 450	00-H+B						
	Pace Analytic	al Services -	Kansas City						
pH at 25 Degrees C	7.5	Std. Units		0.10	1		03/13/23 16:28		H6
300.0 IC Anions 28 Days	Analytical Me	thod: EPA 30	0.0						
	Pace Analytic	al Services -	Kansas City						
Chloride	6320	mg/L		500	500		03/20/23 16:07	16887-00-6	
Fluoride	<0.40	mg/L		0.40	2		03/22/23 02:06	16984-48-8	D3
Sulfate	429	mg/L		200	200		03/16/23 19:00	14808-79-8	



Project: LEC 847 LF Pace Project No.: 60423611

Date: 04/25/2023 12:45 PM

Sample: MW-35-030823	Lab ID: 604	23611005	Collected: 03/08/	23 11:15	Received: 03	3/09/23 14:20 N	latrix: Water	
Parameters	Results	Units	Report Limit	DF	Prepared	Analyzed	CAS No.	Qual
200.7 Metals, Total	Analytical Met	hod: EPA 20	0.7 Preparation Me	thod: EF	PA 200.7			
	Pace Analytic	al Services -	Kansas City					
Boron, Total Recoverable	1.6	mg/L	0.10	1	03/13/23 07:21	03/20/23 15:56	7440-42-8	
Calcium, Total Recoverable	491	mg/L	0.20	1	03/13/23 07:21	03/20/23 15:56	7440-70-2	
2540C Total Dissolved Solids	Analytical Met	hod: SM 254	10C					
	Pace Analytic	al Services -	Kansas City					
Total Dissolved Solids	27600	mg/L	1000	1		03/13/23 14:55		
4500H+ pH, Electrometric	Analytical Met	hod: SM 450	00-H+B					
-	Pace Analytic	al Services -	Kansas City					
pH at 25 Degrees C	7.0	Std. Units	0.10	1		03/13/23 16:10		H6
300.0 IC Anions 28 Days	Analytical Met	hod: EPA 30	0.0					
•	Pace Analytic	al Services -	Kansas City					
Chloride	13700	mg/L	2000	2000		03/20/23 16:21	16887-00-6	
Fluoride	<0.40	mg/L	0.40	2		03/22/23 02:46	16984-48-8	D3
Sulfate	566	mg/L	200	200		03/16/23 19:26	14808-79-8	



Project: LEC 847 LF Pace Project No.: 60423611

Date: 04/25/2023 12:45 PM

Sample: DUP01-LEC LF-030823	Lab ID: 604	23611006	Collected:	03/08/2	23 00:00	Received: 03	3/09/23 14:20 N	Matrix: Water	
Parameters	Results	Units	Report	Limit	DF	Prepared	Analyzed	CAS No.	Qual
200.7 Metals, Total	Analytical Met	hod: EPA 20	0.7 Preparati	ion Met	hod: EP	A 200.7			
	Pace Analytica	al Services -	Kansas City						
Boron, Total Recoverable	0.46	mg/L		0.10	1	03/13/23 07:21	03/20/23 16:04	7440-42-8	
Calcium, Total Recoverable	208	mg/L		0.20	1	03/13/23 07:21	03/20/23 16:04	7440-70-2	
2540C Total Dissolved Solids	Analytical Met	hod: SM 25	40C						
	Pace Analytica	al Services -	Kansas City						
Total Dissolved Solids	5480	mg/L		250	1		03/13/23 14:55		
4500H+ pH, Electrometric	Analytical Met	hod: SM 45	00-H+B						
	Pace Analytica	al Services -	Kansas City						
pH at 25 Degrees C	7.2	Std. Units	;	0.10	1		03/13/23 15:54		H6
300.0 IC Anions 28 Days	Analytical Met	hod: EPA 30	0.0						
•	Pace Analytica	al Services -	Kansas City						
Chloride	3770	mg/L		200	200		03/16/23 19:53	16887-00-6	
Fluoride	8.7	mg/L		0.20	1		03/16/23 19:40	16984-48-8	
Sulfate	171	mg/L		20.0	20		03/20/23 17:14	14808-79-8	



Project: LEC 847 LF Pace Project No.: 60423611

Boron

Calcium

Date: 04/25/2023 12:45 PM

QC Batch: 835936 Analysis Method: EPA 200.7

QC Batch Method: EPA 200.7 Analysis Description: 200.7 Metals, Total

Laboratory: Pace Analytical Services - Kansas City

Associated Lab Samples: 60423611001, 60423611002, 60423611003, 60423611004, 60423611005, 60423611006

METHOD BLANK: 3315818 Matrix: Water

Associated Lab Samples: 60423611001, 60423611002, 60423611003, 60423611004, 60423611005, 60423611006

Blank Reporting Qualifiers Parameter Units Result Limit Analyzed < 0.10 0.10 03/20/23 15:39 mg/L < 0.20 0.20 03/20/23 15:39 mg/L

LABORATORY CONTROL SAMPLE: 3315819

Spike LCS LCS % Rec Parameter Units Conc. Result % Rec Limits Qualifiers Boron 0.94 94 85-115 mg/L 1 Calcium 10 9.9 99 85-115 mg/L

MATRIX SPIKE & MATRIX SPIKE DUPLICATE: 3315820 3315821 MS MSD 60423611001 Spike Spike MS MSD MS MSD % Rec Max Parameter Units Result Conc. Conc. Result Result % Rec % Rec Limits **RPD** RPD Qual Boron mg/L 0.43 1 1 1.4 1.4 94 70-130 20 Calcium 204 10 10 219 213 145 86 70-130 20 M1 mg/L 3

Results presented on this page are in the units indicated by the "Units" column except where an alternate unit is presented to the right of the result.



Project: LEC 847 LF Pace Project No.: 60423611 QC Batch: 836216

QC Batch Method: SM 2540C Analysis Method: SM 2540C

2540C Total Dissolved Solids

Analysis Description: Laboratory:

Pace Analytical Services - Kansas City

Associated Lab Samples: 60423611001

METHOD BLANK: 3317035 Matrix: Water

Associated Lab Samples: 60423611001

> Blank Reporting Qualifiers Parameter Units Result Limit Analyzed

Total Dissolved Solids <5.0 5.0 03/13/23 14:50 mg/L

LABORATORY CONTROL SAMPLE: 3317036

Spike LCS LCS % Rec Conc. Result % Rec Limits Qualifiers Parameter Units **Total Dissolved Solids** mg/L 1000 1010 101 80-120

SAMPLE DUPLICATE: 3317037

60423377001 Dup Max Parameter Units Result Result **RPD RPD** Qualifiers 128 **Total Dissolved Solids** mg/L 130 10

SAMPLE DUPLICATE: 3317038

Date: 04/25/2023 12:45 PM

60423617009 Dup Max RPD RPD Parameter Units Result Result Qualifiers Total Dissolved Solids 463 10 mg/L 445 4

Results presented on this page are in the units indicated by the "Units" column except where an alternate unit is presented to the right of the result.



Project: LEC 847 LF Pace Project No.: 60423611

QC Batch: 836217 Analysis Method: SM 2540C

QC Batch Method: SM 2540C Analysis Description: 2540C Total Dissolved Solids

Laboratory: Pace Analytical Services - Kansas City

Associated Lab Samples: 60423611002, 60423611003, 60423611004, 60423611005, 60423611006

METHOD BLANK: 3317039 Matrix: Water

Associated Lab Samples: 60423611002, 60423611003, 60423611004, 60423611005, 60423611006

Blank Reporting

Parameter Units Result Limit Analyzed Qualifiers

Total Dissolved Solids mg/L <5.0 5.0 03/13/23 14:54

LABORATORY CONTROL SAMPLE: 3317040

Spike LCS LCS % Rec Conc. Result % Rec Limits Qualifiers Parameter Units mg/L **Total Dissolved Solids** 1000 1030 103 80-120

SAMPLE DUPLICATE: 3317041

 Parameter
 Units
 60423611002 Result
 Dup Result
 Max RPD
 RPD
 Qualifiers

 Total Dissolved Solids
 mg/L
 544
 552
 1
 10

SAMPLE DUPLICATE: 3317042

Date: 04/25/2023 12:45 PM

60423617007 Dup Max RPD RPD Parameter Units Result Result Qualifiers Total Dissolved Solids 3240 mg/L 3540 9 10

Results presented on this page are in the units indicated by the "Units" column except where an alternate unit is presented to the right of the result.



Project:

LEC 847 LF

Pace Project No.:

60423611

QC Batch:

836208

QC Batch Method: SM 4500-H+B Analysis Method:

SM 4500-H+B

Analysis Description:

4500H+B pH

Laboratory:

Pace Analytical Services - Kansas City

Associated Lab Samples: 60423611006

Parameter

SAMPLE DUPLICATE: 3317014

Date: 04/25/2023 12:45 PM

60423617017 Units Result

Dup Result

RPD

Max RPD

Qualifiers

pH at 25 Degrees C

Std. Units

7.6

7.8

2

5 H6

Results presented on this page are in the units indicated by the "Units" column except where an alternate unit is presented to the right of the result.

(913)599-5665



## **QUALITY CONTROL DATA**

Project: LEC

LEC 847 LF

Pace Project No.:

60423611

QC Batch:
QC Batch Method:

836223

SM 4500-H+B

Analysis Method:

SM 4500-H+B

Analysis Description:

4500H+B pH

Laboratory:

Pace Analytical Services - Kansas City

Associated Lab Samples: 604

 $60423611001, \, 60423611002, \, 60423611003, \, 60423611004, \, 60423611005$ 

SAMPLE DUPLICATE: 3317062

Parameter Units

60423617006 Result

Dup Result

RPD

2

Max RPD

Qualifiers

pH at 25 Degrees C

Date: 04/25/2023 12:45 PM

Std. Units

7.1

7.2

5 H6

Results presented on this page are in the units indicated by the "Units" column except where an alternate unit is presented to the right of the result.



Project: LEC 847 LF Pace Project No.: 60423611

QC Batch: 836868 Analysis Method: EPA 300.0

QC Batch Method: EPA 300.0 Analysis Description: 300.0 IC Anions

Laboratory: Pace Analytical Services - Kansas City

Associated Lab Samples: 60423611001, 60423611002, 60423611003, 60423611004, 60423611005, 60423611006

METHOD BLANK: 3318984 Matrix: Water

Associated Lab Samples: 60423611001, 60423611002, 60423611003, 60423611004, 60423611005, 60423611006

Blank Reporting Qualifiers Parameter Units Result Limit Analyzed Chloride mg/L <1.0 03/16/23 10:29 1.0 Fluoride < 0.20 03/16/23 10:29 mg/L 0.20 Sulfate mg/L <1.0 1.0 03/16/23 10:29

METHOD BLANK: 3322671 Matrix: Water

Associated Lab Samples: 60423611001, 60423611002, 60423611003, 60423611004, 60423611005, 60423611006

Parameter	Units	Blank Result	Reporting Limit	Analyzed	Qualifiers
Chloride	mg/L	<1.0	1.0	03/21/23 12:58	
Fluoride	mg/L	<0.20	0.20	03/21/23 12:58	
Sulfate	mg/L	<1.0	1.0	03/21/23 12:58	

METHOD BLANK: 3322772 Matrix: Water

Associated Lab Samples: 60423611001, 60423611002, 60423611003, 60423611004, 60423611005, 60423611006

Development	11-9-	Blank	Reporting	A b d	O a de l'étra ma
Parameter	Units	Result	Limit	Analyzed	Qualifiers
Chloride	mg/L	<1.0	1.0	03/20/23 12:12	
Fluoride	mg/L	<0.20	0.20	03/20/23 12:12	
Sulfate	mg/L	<1.0	1.0	03/20/23 12:12	

LABORATORY CONTROL SAMPLE: 3318985

Parameter	Units	Spike Conc.	LCS Result	LCS % Rec	% Rec Limits	Qualifiers
Chloride	mg/L		4.8	96	90-110	
Fluoride	mg/L	2.5	2.6	102	90-110	
Sulfate	mg/L	5	5.1	101	90-110	

LABORATORY CONTROL SAMPLE: 3322672

Date: 04/25/2023 12:45 PM

Parameter	Units	Spike Conc.	LCS Result	LCS % Rec	% Rec Limits	Qualifiers
Chloride	mg/L		4.9	98	90-110	
Fluoride	mg/L	2.5	2.4	98	90-110	
Sulfate	mg/L	5	4.8	97	90-110	

Results presented on this page are in the units indicated by the "Units" column except where an alternate unit is presented to the right of the result.



Project: LEC 847 LF Pace Project No.: 60423611

Date: 04/25/2023 12:45 PM

LABORATORY CONTROL SAMPL	E: 3322773							
		Spike	LC:	S	LCS	% Rec		
Parameter	Units	Conc.	Res	ult	% Rec	Limits	Qualifiers	
Chloride	mg/L			4.9	97	90-110		
Fluoride	mg/L	2.5		2.7	108	90-110		
Sulfate	mg/L	5		5.2	105	90-110		
MATRIX SPIKE SAMPLE:	3318986							
		604239290	01	Spike	MS	MS	% Rec	
Parameter	Units	Result		Conc.	Result	% Rec	Limits	Qualifiers
Chloride	mg/L		284	1000	1250	9	6 80-120	
Fluoride	mg/L		ND	500	580	110	6 80-120	
Sulfate	mg/L		1930	1000	3060	11-	4 80-120	

Results presented on this page are in the units indicated by the "Units" column except where an alternate unit is presented to the right of the result.



## **QUALIFIERS**

Project: LEC 847 LF Pace Project No.: 60423611

#### **DEFINITIONS**

DF - Dilution Factor, if reported, represents the factor applied to the reported data due to dilution of the sample aliquot.

ND - Not Detected at or above adjusted reporting limit.

TNTC - Too Numerous To Count

J - Estimated concentration above the adjusted method detection limit and below the adjusted reporting limit.

MDL - Adjusted Method Detection Limit.

PQL - Practical Quantitation Limit.

RL - Reporting Limit - The lowest concentration value that meets project requirements for quantitative data with known precision and bias for a specific analyte in a specific matrix.

S - Surrogate

1,2-Diphenylhydrazine decomposes to and cannot be separated from Azobenzene using Method 8270. The result for each analyte is a combined concentration.

Consistent with EPA guidelines, unrounded data are displayed and have been used to calculate % recovery and RPD values.

LCS(D) - Laboratory Control Sample (Duplicate)

MS(D) - Matrix Spike (Duplicate)

**DUP - Sample Duplicate** 

RPD - Relative Percent Difference

NC - Not Calculable.

SG - Silica Gel - Clean-Up

U - Indicates the compound was analyzed for, but not detected.

N-Nitrosodiphenylamine decomposes and cannot be separated from Diphenylamine using Method 8270. The result reported for each analyte is a combined concentration.

Reported results are not rounded until the final step prior to reporting. Therefore, calculated parameters that are typically reported as "Total" may vary slightly from the sum of the reported component parameters.

Pace Analytical is TNI accredited. Contact your Pace PM for the current list of accredited analytes.

TNI - The NELAC Institute.

## **ANALYTE QUALIFIERS**

Date: 04/25/2023 12:45 PM

D3 Sample was diluted due to the presence of high levels of non-target analytes or other matrix interference.

H6 Analysis initiated outside of the 15 minute EPA required holding time.

M1 Matrix spike recovery exceeded QC limits. Batch accepted based on laboratory control sample (LCS) recovery.



# **QUALITY CONTROL DATA CROSS REFERENCE TABLE**

Project: LEC 847 LF Pace Project No.: 60423611

Date: 04/25/2023 12:45 PM

Lab ID	Sample ID	QC Batch Method	QC Batch	Analytical Method	Analytical Batch
60423611001	MW-31R-030823	EPA 200.7	835936	EPA 200.7	836205
60423611002	MW-32-030823	EPA 200.7	835936	EPA 200.7	836205
60423611003	MW-33-030823	EPA 200.7	835936	EPA 200.7	836205
60423611004	MW-34-030823	EPA 200.7	835936	EPA 200.7	836205
60423611005	MW-35-030823	EPA 200.7	835936	EPA 200.7	836205
60423611006	DUP01-LEC LF-030823	EPA 200.7	835936	EPA 200.7	836205
60423611001	MW-31R-030823	SM 2540C	836216		
60423611002	MW-32-030823	SM 2540C	836217		
60423611003	MW-33-030823	SM 2540C	836217		
60423611004	MW-34-030823	SM 2540C	836217		
60423611005	MW-35-030823	SM 2540C	836217		
60423611006	DUP01-LEC LF-030823	SM 2540C	836217		
60423611001	MW-31R-030823	SM 4500-H+B	836223		
60423611002	MW-32-030823	SM 4500-H+B	836223		
60423611003	MW-33-030823	SM 4500-H+B	836223		
60423611004	MW-34-030823	SM 4500-H+B	836223		
60423611005	MW-35-030823	SM 4500-H+B	836223		
60423611006	DUP01-LEC LF-030823	SM 4500-H+B	836208		
60423611001	MW-31R-030823	EPA 300.0	836868		
60423611002	MW-32-030823	EPA 300.0	836868		
60423611003	MW-33-030823	EPA 300.0	836868		
60423611004	MW-34-030823	EPA 300.0	836868		
60423611005	MW-35-030823	EPA 300.0	836868		
60423611006	DUP01-LEC LF-030823	EPA 300.0	836868		

Pace

DC#\_Title: ENV-FRM-LENE-0009\_Sample (

WO#:60423611

Revision: 2 Eff	fective Pate: 01/12/20	)22
Client Name: Everal Kursus (et	tra C	
Courier: FedEx   UPS   VIA   Clay	PEX □ ECI □	Pace □ Xroads □ Client 🗗 Other □
Tracking #: Pa	ace Shipping Label Used	d? Yes □ No 🕩
Custody Seal on Cooler/Box Present: Yes 🖟 No 🗆	Seals intact: Yes 🕏	No 🗆
Packing Material: Bubble Wrap ☐ Bubble Bags	;□ Foam □	None <b>D</b> Other □
Thermometer Used: 1296 Type	of Ice: Vet Blue Nor	Date and initials of person
Cooler Temperature (°C): As-readCorr. Fa	ctor Of Correct	
Temperature should be above freezing to 6°C		AF 3/9
Chain of Custody present:	Dixes ONO ON/A	
Chain of Custody relinquished:	☐ves □No □N/A	
Samples arrived within holding time:	∯Yes □No □N/A	
Short Hold Time analyses (<72hr):	□Yes ☐No □N/A	
Rush Turn Around Time requested:	□Yes □No □N/A	
Sufficient volume:	Yes □No □N/A	
Correct containers used:	Yes □No □N/A	
	Yes □No □N/A	
Pace containers used:	1/	
Containers intact:	Yes No N/A	
Unpreserved 5035A / TX1005/1006 soils frozen in 48hrs?	□Yes □No ☑N/A	
Filtered volume received for dissolved tests?	□Yes □No □N/A	
Sample labels match COC: Date / time / ID / analyses	Øs □No □N/A	
Samples contain multiple phases? Matrix: W7	□Yes □N/A	
Containers requiring pH preservation in compliance?	Yes □No □N/A	List sample IDs, volumes, lot #'s of preservative and the date/time added.
(HNO <sub>3</sub> , H <sub>2</sub> SO <sub>4</sub> , HCl<2; NaOH>9 Sulfide, NaOH>10 Cyanide) (Exceptions: VOA, Micro, O&G, KS TPH, OK-DRO)	T#. 620 400	date/info added.
Cyanide water sample checks:		
Lead acetate strip turns dark? (Record only)	□Yes □No	
Potassium iodide test strip turns blue/purple? (Preserve)	□Yes □No	
Trip Blank present:	□Yes □No ÛMA	R
Headspace in VOA vials ( >6mm):	□Yes □No DAV/A	
Samples from USDA Regulated Area: State:	□Yes □No DNA	
Additional labels attached to 5035A / TX1005 vials in the fig	eld? 🗆 Yes 🗆 No 💆 N/A	
	C to Client? Y / N	Field Data Required? Y / N
Person Contacted: Date	e/Time:	
Comments/ Resolution:		
Project Manager Review:	Dat	:e: <sub></sub>



# CHAIN-OF-CUSTODY / Analytical Request Document The Chain-of-Custody is a LEGAL DOCUMENT. All relevant fields must be completed accurately.

Section A	Submitting a sample via this ch	ain of custoo Section B	dy cor	nstitu	ites ackr	owledgn	nent and	acceptar	nce d	f the Sect			ns ar	nd Co	ondit	ions f	ound	at	https	s://in	fo pa	acela	bs.co	m/hu	bfs/pa	as-st	andaro	l-terms	pdf.	ć		
	Client Information:	Required P	roject	Info	mation:					Invoi	ce in	forma	tion:															age :		1	Of	1
Company		Report To:	Jak	e Hur	nphrey					Atter			count	s Pa	yable				_						1			-3-		_		
Address:	400 E. Van Buren St	Copy To:	Lau	ra Hii	nes, Sam	antha Kar	ney, Melis	sa Michel	s			Name	Eve	ergy	(ans	as Cei	ntral								<u> </u>							
	Phoenix, AZ 85004	D 1 0								Addr															-		-	_		ry Agenc	у	
Phone:	skaney@haleyaldrich.com 507-251-2232 Fax:	Purchase O Project Nam			204715				_		Quo					O.TOTT and			rogen c	-0.5-0-2					_	_				dwater		
	ad Due Date:	Project #:	ie.	LEC	847 LF				-		Profi	ect Ma				e.spille	er@p	acel	abs.	com,	_							Sta		Location		
		i rojeci ii.	_	_						ace	TIOI	IIC #F.	968	7, lir	e 5		_			D		rted /	Anaba	sis Fil	10000	OVAL			<u>_</u>	(S	_	
			<b>D</b>						П					-			┪	Т	Т	1	rque	steu /	-trially:	SIS FII	Lered	(TIN	1					
	MATRIX	CODE	(see valid codes to left)	C=COMP)		COLL	ECTED		z			Р	rese	rvati	ves			Z	N	N	N	N						Ĭ				
ll	Drinking V Water	Vater DW WT	ap os						COLLECTION										T		20	Т	1	Т	П			П	Т			
1 1	Waste Wa	iter WW	E E	(G=GRAB					Ë	ΙI						ll	- 1	اب			5				ш			:	ĝΙ	a ~ ()	-22/	-11
ll	SAMPLE ID Soil/Solid	SL	98	9	ST	ART	l e	ND	8	ا <sub>س</sub> ا						Н	- 1	<u>8</u>	g l	S,	[ 続				Ш				١٤	6/91	196	)//
ll	One Character per box. Wipe	OL WP		1 4		1	<u> </u>	1	P A	<u> </u>	_					ш	l'	စ္က	B.	ᅙ	g				П			l l·	ا اق	00	, ,	′′′
*	(A-Z, 0-9 / , -) Air Other	AR OT	8	Ĭ.					Ē	<u> </u>	26				ا ا	_	ш	Analyses Test	Metals B,Ca	je	흥	- 1			1				ਤ			
	Sample lds must be un que Tissue	TS	ĕ	밁					Ę	[ธิ	ese	8 6	,	_	18	<u>a</u>	ζľ	힐	Σ	7	<u></u>				ш				l ga			
ITEM			MATRIX CODE	SAMPLE TYPE	DATE	TIME	DATE	TIME	SAMPLE TEMP	# OF CONTAINERS	Unpreserved	HZSO4	모	NaOH	Na2S203	Methanol	Other	٩	200.7	300 0 Anions CI,F,S	Total Dissolved Solids (TDS	됩							Resid		236	
1	MW-31R-030823		WT	G		- 12	3/8/23	1220	_	4	3								х	х	х	x										
2	MW-32-030823		WT	G	365	(40)	3/8/23	1145		4	3	1							x	х	х	x										
3	MW-33-030823		wr	G			3/8/23	1300	_	4	3	1							x	x	х	x										
4	MW-34-030823		WT	G	· **	( <b>9</b> .5	3/8/23	1340	8	4	3	1							x	x	x	x										
5	MW-35-030823		wr	G		121	3/8/23	1115		4	3	1							x	x	х	x						П				
6	DUP01-LEC LF- 030823		wr	G		47.	3/8/23	NA		4	3	1							x	х	х	х						П				
7																																
8																																_
9																																
10																																
11			L						L	Ц						Ш	$\rfloor$	ļ										Ц	L			
12																	$\perp$									$\perp$		Ш	$\perp$			
	ADDITIONAL COMMENTS		RELIN	QUIS	HED BY /	AFFILIATION	ON	DAT		_	IME			n	ACC	EPTE			100	ION	-1		1	DATE			ME	in ar		SAMPLE C	ONDITIONS	
			Britta	Cole	eman/ SC	S Engine	rs	3191	じ	P	000	+	,	A			Per	u	_				13	3/4		14	20	0.8	3	У.	N	
								ļ		_		+									_		+		-			$\vdash$	+			
-		_										+			_			_	_	_	_		+					$\vdash$	+	-		
L Pag			-			SAMPLE	ER NAME	AND SIG	NAT	JRE		2 2				91	g F	[VI			E II	V .							+	_		
Page 25 of 26							NT Name											Briti	ta Co	olem:	an	-						ii C		ved on	ביים	les
of 26						SIG	NATURE	of SAMP	LER:	4	J		2		/			Ī	D	ATE	Sigi	ned:	7	9	13			TEMP in C		Kece (X N)	Custody Sealed Cooler (Y/N)	Samples Intact (Y/N)

Revision: 3 | Effective Date: | Issued by: Lenexa

	î	/ 1 /
Client: Everay	KANSKS	/ potrol
CHERT. PVC. 199	1/	C- Flid C

Profile # 4697-5

Site: <u>LEC 847 LF</u> Notes\_\_\_\_\_

COC	Matrix	NG9H	резн	DG9O	UGDV	DG9U	DG9M	DG9B	BG1U	AG1H	AG1U	AG2U	AG3S	AG4U	AG5U	JGFU	WGKU	WGDU	BP1U	BP2U	вРзи	BP1N	врзи	врзғ	врзѕ	врзс	BP3Z	WPDU	ZPLC	Other	
1	WI																		1		a		ı								
2	1																		1		2		1								
3																			1		2		1								$\Box$
4																					2		1								
5																			1		2		1								
6																			1		a		1								
7																			3												
8																															
9	1																														
10																															
11																															
12																															

Container Codes

odes							
		Glass			Plastic		Misc.
DG9B	40mL bisulfate clear vial	WGKU	8oz clear soil jar	BP1C	1L NAOH plastic	1	Wipe/Swab
DG9H	40mL HCl amber voa vial	WGFU	4oz clear soil jar	BP1N	1L HNO3 plastic	SP5T	120mL Coliform Na Thiosulfate
DG9M	40mL MeOH clear vial	WG2U	2oz clear soil jar	BP1S	1L H2SO4 plastic	ZPLC	Ziploc Bag
DG9Q	40mL TSP amber vial	JGFU	4oz unpreserved amber wide	BP1U	1L unpreserved plastic	AF	Air Filter
OG9S	40mL H2SO4 amber vial	AG0U	100mL unores amber glass	BP1Z	1L NaOH, Zn Acetate	С	Air Cassettes
DG9T	40mL Na Thio amber vial	AG1H	1L HCl amber glass	BP2C	500mL NAOH plastic	R	Terracore Kit
DG9U	40mL amber unpreserved	AG1S	1L H2SO4 amber glass	BP2N	500mL HNO3 plastic	U	Summa Can
√G9H	40mL HCl clear vial	AG1T	1L Na Thiosulfate clear/amber glass	BP2S	500mL H2SO4 plastic		7.
VG9T	40mL Na Thio. clear vial	AG1U	1liter unpres amber glass	BP2U	500mL unpreserved plastic		
VG9U	40mL unpreserved clear vial	AG2N	500mL HNO3 amber glass	BP2Z	500mL NaOH, Zn Acetate		Matrix
BG1S	1liter H2SO4 clear glass	AG2S	500mL H2SO4 amber glass	BP3C	250mL NaOH plastic		Watiix
BG1U	1liter unpres glass	AG3S	250mL H2SO4 amber glass	BP3F	250mL HNO3 plastic - field filtered	WT	Water
3G3H	250mL HCL Clear glass	AG2U	500mL unpres amber glass	BP3N	250mL HNO3 plastic	SL	Solid
BG3U	250mL Unpres Clear glass	AG3U	250mL unpres amber glass	BP3U	250mL unpreserved plastic	NAL	Non-aqueous Liquid
WGDU	16oz clear soil jar	AG4U	125mL unpres amber glass	BP3S	250mL H2SO4 plastic	OL	OIL
		AG5U	100mL unpres amber glass	BP3Z	250mL NaOH, Zn Acetate	WP	Wipe
			M-10-50-10-40-10-10-10-10-10-10-10-10-10-10-10-10-10	BP4U	125mL unpreserved plastic	DW	Drinking Water
				BP4N	125mL HNO3 plastic		
				BP4S	125mL H2SO4 plastic		

WPDU

16oz unpresserved plstic

Work Order Number:

60423611

ATTACHMENT 2-2
September 2023 Semi-Annual Sampling Event
Laboratory Analytical Report



November 21, 2023

Jake Humphrey Evergy, Inc. 818 S Kansas Avenue Topeka, KS 66612

RE: Project: LEC 847 LF-Revised Report

Pace Project No.: 60437134

Dear Jake Humphrey:

Enclosed are the analytical results for sample(s) received by the laboratory on September 08, 2023. The results relate only to the samples included in this report. Results reported herein conform to the applicable TNI/NELAC Standards and the laboratory's Quality Manual, where applicable, unless otherwise noted in the body of the report.

The test results provided in this final report were generated by each of the following laboratories within the Pace Network:

• Pace Analytical Services - Kansas City

REVISED to reflect corrections after secondary review \*see narrative

If you have any questions concerning this report, please feel free to contact me.

Sincerely,

Alice Spiller alice.spiller@pacelabs.com (913)599-5665

Alice Spiller

PM Lab Management

Enclosures

cc: Shelly Gomez, Evergy
Laura Hines, Evergy, Inc.
Shannon Hughes, Evergy
Adam Irvin, Evergy
Samantha Kaney, Haley & Aldrich
Melanie Satanek, Haley Aldrich
Adriana Sosa, Haley & Aldrich, Inc.
Andrew Watson, Haley & Aldrich



9608 Loiret Blvd. Lenexa, KS 66219 (913)599-5665



## **CERTIFICATIONS**

Project: LEC 847 LF-Revised Report

Pace Project No.: 60437134

**Pace Analytical Services Kansas** 

9608 Loiret Boulevard, Lenexa, KS 66219

Missouri Inorganic Drinking Water Certification #: 10090

Arkansas Drinking Water

Arkansas Certification #: 88-00679 Illinois Certification #: 2000302023-5

Iowa Certification #: 118

Kansas/NELAP Certification #: E-10116 Louisiana Certification #: 03055 Nevada Certification #: KS000212023-1 Oklahoma Certification #: 2022-057 Florida: Cert E871149 SEKS WET Texas Certification #: T104704407-22-16 Utah Certification #: KS000212022-12

Illinois Certification #: 004592

Kansas Field Laboratory Accreditation: # E-92587 Missouri SEKS Micro Certification: 10070



# **SAMPLE SUMMARY**

Project: LEC 847 LF-Revised Report

Pace Project No.: 60437134

Lab ID	Sample ID	Matrix	Date Collected	Date Received
60437134001	MW-31R-090723	Water	09/07/23 12:25	09/08/23 15:00
60437134002	MW-32-090723	Water	09/07/23 11:45	09/08/23 15:00
60437134003	MW-33-090723	Water	09/07/23 13:10	09/08/23 15:00
60437134004	MW-34-090723	Water	09/07/23 13:15	09/08/23 15:00
60437134005	MW-35-090723	Water	09/07/23 14:30	09/08/23 15:00
60437134006	LEC 847LF-DUP-090723	Water	09/07/23 12:25	09/08/23 15:00



# **SAMPLE ANALYTE COUNT**

Project: LEC 847 LF-Revised Report

Pace Project No.: 60437134

Lab ID	Sample ID	Method	Analysts	Analytes Reported	Laboratory
60437134001	MW-31R-090723	EPA 200.7	JXD	2	PASI-K
		SM 2540C	ZVF	1	PASI-K
		SM 4500-H+B	RKA	1	PASI-K
		EPA 300.0	CRN2, MLD	3	PASI-K
60437134002	MW-32-090723	EPA 200.7	JXD	2	PASI-K
		SM 2540C	BDH1	1	PASI-K
		SM 4500-H+B	RKA	1	PASI-K
		EPA 300.0	MLD	3	PASI-K
60437134003	MW-33-090723	EPA 200.7	JXD	2	PASI-K
		SM 2540C	BDH1	1	PASI-K
		SM 4500-H+B	RKA	1	PASI-K
		EPA 300.0	CRN2, MLD	3	PASI-K
60437134004	MW-34-090723	EPA 200.7	JXD	2	PASI-K
		SM 2540C	BDH1	1	PASI-K
		SM 4500-H+B	RKA	1	PASI-K
		EPA 300.0	MLD	3	PASI-K
60437134005	MW-35-090723	EPA 200.7	JXD	2	PASI-K
		SM 2540C	BDH1	1	PASI-K
		SM 4500-H+B	RKA	1	PASI-K
		EPA 300.0	CRN2, MLD	3	PASI-K
60437134006	LEC 847LF-DUP-090723	EPA 200.7	JXD	2	PASI-K
		SM 2540C	BDH1	1	PASI-K
		SM 4500-H+B	RKA	1	PASI-K
		EPA 300.0	MLD	3	PASI-K

PASI-K = Pace Analytical Services - Kansas City



## **PROJECT NARRATIVE**

Project: LEC 847 LF-Revised Report

Pace Project No.: 60437134

Date: November 21, 2023

60437134005 300.0 chloride reanalysis confirmed & sulfate prep error corrected. Chloride both sets of data posted. Sulfate reanalysis posted.

60437134001 300.0 Chloride & Sulfate confirmed, both sets of data posted. TDS reanalysis was higher, data posted. B, Ca results were also updated.

60437134003 300.0 sulfate reanalysis data posted. B, Ca results were also updated.

(913)599-5665



## **PROJECT NARRATIVE**

Project: LEC 847 LF-Revised Report

Pace Project No.: 60437134

Method: EPA 200.7

Description: 200.7 Metals, Total

Client: Evergy Kansas Central, Inc.

Date: November 21, 2023

## **General Information:**

6 samples were analyzed for EPA 200.7 by Pace Analytical Services Kansas City. All samples were received in acceptable condition with any exceptions noted below or on the chain-of custody and/or the sample condition upon receipt form (SCUR) attached at the end of this report.

#### **Hold Time:**

The samples were analyzed within the method required hold times with any exceptions noted below.

## Sample Preparation:

The samples were prepared in accordance with EPA 200.7 with any exceptions noted below.

## Initial Calibrations (including MS Tune as applicable):

All criteria were within method requirements with any exceptions noted below.

## **Continuing Calibration:**

All criteria were within method requirements with any exceptions noted below.

## Method Blank:

All analytes were below the report limit in the method blank, where applicable, with any exceptions noted below.

## **Laboratory Control Spike:**

All laboratory control spike compounds were within QC limits with any exceptions noted below.

## Matrix Spikes:

All percent recoveries and relative percent differences (RPDs) were within acceptance criteria with any exceptions noted below.

(913)599-5665



## **PROJECT NARRATIVE**

Project: LEC 847 LF-Revised Report

Pace Project No.: 60437134

Method: SM 2540C

Description: 2540C Total Dissolved Solids
Client: Evergy Kansas Central, Inc.
Date: November 21, 2023

## **General Information:**

6 samples were analyzed for SM 2540C by Pace Analytical Services Kansas City. All samples were received in acceptable condition with any exceptions noted below or on the chain-of custody and/or the sample condition upon receipt form (SCUR) attached at the end of this report.

#### **Hold Time:**

The samples were analyzed within the method required hold times with any exceptions noted below.

H1: Analysis conducted outside the EPA method holding time.

• MW-31R-090723 (Lab ID: 60437134001)

#### Method Blank:

All analytes were below the report limit in the method blank, where applicable, with any exceptions noted below.

## **Laboratory Control Spike:**

All laboratory control spike compounds were within QC limits with any exceptions noted below.

## Matrix Spikes:

All percent recoveries and relative percent differences (RPDs) were within acceptance criteria with any exceptions noted below.

## **Duplicate Sample:**

All duplicate sample results were within method acceptance criteria with any exceptions noted below.



## **PROJECT NARRATIVE**

Project: LEC 847 LF-Revised Report

Pace Project No.: 60437134

Method: SM 4500-H+B

Description: 4500H+ pH, Electrometric
Client: Evergy Kansas Central, Inc.
Date: November 21, 2023

## **General Information:**

6 samples were analyzed for SM 4500-H+B by Pace Analytical Services Kansas City. All samples were received in acceptable condition with any exceptions noted below or on the chain-of custody and/or the sample condition upon receipt form (SCUR) attached at the end of this report.

## **Hold Time:**

The samples were analyzed within the method required hold times with any exceptions noted below.

H6: Analysis initiated outside of the 15 minute EPA required holding time.

- LEC 847LF-DUP-090723 (Lab ID: 60437134006)
- MW-31R-090723 (Lab ID: 60437134001)
- MW-32-090723 (Lab ID: 60437134002)
- MW-33-090723 (Lab ID: 60437134003)
- MW-34-090723 (Lab ID: 60437134004)
- MW-35-090723 (Lab ID: 60437134005)

## Method Blank:

All analytes were below the report limit in the method blank, where applicable, with any exceptions noted below.

# Laboratory Control Spike:

All laboratory control spike compounds were within QC limits with any exceptions noted below.

# Matrix Spikes:

All percent recoveries and relative percent differences (RPDs) were within acceptance criteria with any exceptions noted below.

## **Duplicate Sample:**

All duplicate sample results were within method acceptance criteria with any exceptions noted below.

(913)599-5665



## **PROJECT NARRATIVE**

Project: LEC 847 LF-Revised Report

Pace Project No.: 60437134

Method: EPA 300.0

Description: 300.0 IC Anions 28 Days
Client: Evergy Kansas Central, Inc.
Date: November 21, 2023

## **General Information:**

6 samples were analyzed for EPA 300.0 by Pace Analytical Services Kansas City. All samples were received in acceptable condition with any exceptions noted below or on the chain-of custody and/or the sample condition upon receipt form (SCUR) attached at the end of this report.

#### **Hold Time:**

The samples were analyzed within the method required hold times with any exceptions noted below.

#### Method Blank:

All analytes were below the report limit in the method blank, where applicable, with any exceptions noted below.

## **Laboratory Control Spike:**

All laboratory control spike compounds were within QC limits with any exceptions noted below.

## Matrix Spikes:

All percent recoveries and relative percent differences (RPDs) were within acceptance criteria with any exceptions noted below.

QC Batch: 865032

A matrix spike and/or matrix spike duplicate (MS/MSD) were performed on the following sample(s): 60437134001,60437138004

M1: Matrix spike recovery exceeded QC limits. Batch accepted based on laboratory control sample (LCS) recovery.

- MS (Lab ID: 3425460)
  - Chloride
  - Fluoride
- MS (Lab ID: 3425462)
  - Chloride
  - Sulfate
- MSD (Lab ID: 3425461)
  - Chloride
  - Fluoride

R1: RPD value was outside control limits.

- MSD (Lab ID: 3425461)
  - Chloride

QC Batch: 866771

A matrix spike and/or matrix spike duplicate (MS/MSD) were performed on the following sample(s): 60437134001

M1: Matrix spike recovery exceeded QC limits. Batch accepted based on laboratory control sample (LCS) recovery.

- MS (Lab ID: 3432433)
  - Chloride

R1: RPD value was outside control limits.

- MSD (Lab ID: 3432434)
  - Chloride

## **Additional Comments:**



## **PROJECT NARRATIVE**

Project: LEC 847 LF-Revised Report

Pace Project No.: 60437134

Method: EPA 300.0

Description:300.0 IC Anions 28 DaysClient:Evergy Kansas Central, Inc.Date:November 21, 2023

Analyte Comments:

QC Batch: 865032

E: Analyte concentration exceeded the calibration range. The reported result is estimated.

• MS (Lab ID: 3425460)

• Chloride

This data package has been reviewed for quality and completeness and is approved for release.



Project: LEC 847 LF-Revised Report

Pace Project No.: 60437134

Date: 11/21/2023 12:29 PM

Sample: MW-31R-090723	Lab ID: 60	437134001	Collected: (	09/07/2	3 12:25	Received: 09	/08/23 15:00 N	fatrix: Water	
Parameters	Results	Units	Report	Limit	DF	Prepared	Analyzed	CAS No.	Qual
200.7 Metals, Total	Analytical Me	thod: EPA 20	0.7 Preparati	on Met	hod: EP	A 200.7			
	Pace Analytic	al Services -	Kansas City						
Boron, Total Recoverable	0.47	mg/L		0.10	1	09/29/23 07:07	09/29/23 12:07	7440-42-8	
Calcium, Total Recoverable	220	mg/L		0.20	1	09/29/23 07:07	09/29/23 12:07	7440-70-2	
2540C Total Dissolved Solids	Analytical Me	thod: SM 25	40C						
	Pace Analytic	al Services -	Kansas City						
Total Dissolved Solids	7740	mg/L		200	1		10/02/23 11:30		H1
4500H+ pH, Electrometric	Analytical Me	thod: SM 45	00-H+B						
	Pace Analytic	al Services -	Kansas City						
pH at 25 Degrees C	7.0	Std. Units	;	0.10	1		09/12/23 15:44		H6
300.0 IC Anions 28 Days	Analytical Me	thod: EPA 30	0.0						
	Pace Analytic	al Services -	Kansas City						
Chloride	3150	mg/L		200	200		09/21/23 18:24	16887-00-6	M1,R1
Chloride	3080	mg/L		500	500		10/04/23 10:26	16887-00-6	M1,R1
Fluoride	<0.20	mg/L		0.20	1		09/20/23 14:37	16984-48-8	M1
Sulfate	119	mg/L		20.0	20		09/20/23 15:17	14808-79-8	
Sulfate	98.7	mg/L		10.0	10		09/29/23 15:59	14808-79-8	



Project: LEC 847 LF-Revised Report

Pace Project No.: 60437134

Date: 11/21/2023 12:29 PM

Sample: MW-32-090723	Lab ID: 604	37134002	Collected: 09/07/2	23 11:45	Received: 09	/08/23 15:00 N	fatrix: Water	
Parameters	Results	Units	Report Limit	DF	Prepared	Analyzed	CAS No.	Qual
200.7 Metals, Total	Analytical Met	hod: EPA 20	0.7 Preparation Me	thod: Ef	PA 200.7			
	Pace Analytica	al Services -	Kansas City					
Boron, Total Recoverable	0.18	mg/L	0.10	1	09/14/23 12:10	09/18/23 13:54	7440-42-8	
Calcium, Total Recoverable	63.4	mg/L	0.20	1	09/14/23 12:10	09/18/23 13:54	7440-70-2	
2540C Total Dissolved Solids	Analytical Met	hod: SM 254	10C					
	Pace Analytica	al Services -	Kansas City					
Total Dissolved Solids	526	mg/L	10.0	1		09/13/23 10:37		
4500H+ pH, Electrometric	Analytical Met	hod: SM 450	00-H+B					
	Pace Analytica	al Services -	Kansas City					
pH at 25 Degrees C	7.4	Std. Units	0.10	1		09/12/23 15:27		H6
300.0 IC Anions 28 Days	Analytical Met	hod: EPA 30	0.0					
·	Pace Analytica	al Services -	Kansas City					
Chloride	95.6	mg/L	20.0	20		09/20/23 16:10	16887-00-6	
Fluoride	0.24	mg/L	0.20	1		09/20/23 15:57	16984-48-8	
Sulfate	5.9	mg/L	1.0	1		09/20/23 15:57	14808-79-8	



Project: LEC 847 LF-Revised Report

Pace Project No.: 60437134

Date: 11/21/2023 12:29 PM

Sample: MW-33-090723	Lab ID: 604	37134003	Collected: 09/07/	23 13:10	Received: 09	0/08/23 15:00 N	Matrix: Water	
Parameters	Results	Units	Report Limit	DF	Prepared	Analyzed	CAS No.	Qual
200.7 Metals, Total	Analytical Met	nod: EPA 20	0.7 Preparation Me	ethod: EF	PA 200.7			
	Pace Analytica	al Services -	Kansas City					
Boron, Total Recoverable	1.6	mg/L	0.10	1	09/29/23 07:07	09/29/23 12:14	7440-42-8	
Calcium, Total Recoverable	265	mg/L	0.20	1	09/29/23 07:07	09/29/23 12:14	7440-70-2	
2540C Total Dissolved Solids	Analytical Met	hod: SM 254	10C					
	Pace Analytica	al Services -	Kansas City					
Total Dissolved Solids	13600	mg/L	500	1		09/13/23 10:37		
4500H+ pH, Electrometric	Analytical Met	nod: SM 450	00-H+B					
-	Pace Analytica	al Services -	Kansas City					
pH at 25 Degrees C	7.3	Std. Units	0.10	1		09/12/23 15:50		H6
300.0 IC Anions 28 Days	Analytical Metl	hod: EPA 30	0.0					
•	Pace Analytica	al Services -	Kansas City					
Chloride	6950	mg/L	2000	2000		09/21/23 19:26	16887-00-6	
Fluoride	<0.20	mg/L	0.20	1		09/20/23 16:50	16984-48-8	
Sulfate	606	mg/L	50.0	50		09/29/23 17:32	14808-79-8	



Project: LEC 847 LF-Revised Report

Pace Project No.: 60437134

Date: 11/21/2023 12:29 PM

Sample: MW-34-090723	Lab ID: 604	37134004	Collected:	09/07/2	23 13:15	Received: 09	/08/23 15:00 N	fatrix: Water	
Parameters	Results	Units	Report	Limit	DF	Prepared	Analyzed	CAS No.	Qual
200.7 Metals, Total	Analytical Meth	nod: EPA 20	0.7 Preparat	ion Met	thod: EP	A 200.7			
	Pace Analytica	I Services -	Kansas City						
Boron, Total Recoverable	1.9	mg/L		0.10	1	09/14/23 12:10	09/18/23 13:58	7440-42-8	
Calcium, Total Recoverable	203	mg/L		0.20	1	09/14/23 12:10	09/18/23 13:58	7440-70-2	
2540C Total Dissolved Solids	Analytical Meth	nod: SM 25	40C						
	Pace Analytica	l Services -	Kansas City						
Total Dissolved Solids	12800	mg/L		500	1		09/13/23 10:38		
4500H+ pH, Electrometric	Analytical Meth	nod: SM 45	00-H+B						
•	Pace Analytica	I Services -	Kansas City						
pH at 25 Degrees C	7.4	Std. Units	i	0.10	1		09/12/23 15:52		H6
300.0 IC Anions 28 Days	Analytical Meth	nod: EPA 30	0.0						
•	Pace Analytica	l Services -	Kansas City						
Chloride	6310	mg/L		2000	2000		09/21/23 19:52	16887-00-6	
Fluoride	<0.20	mg/L		0.20	1		09/20/23 17:17	16984-48-8	
Sulfate	508	mg/L		50.0	50		09/21/23 19:39	14808-79-8	



Project: LEC 847 LF-Revised Report

Pace Project No.: 60437134

Date: 11/21/2023 12:29 PM

Sample: MW-35-090723	Lab ID: 604	437134005	Collected:	09/07/2	23 14:30	Received: 09	0/08/23 15:00 I	Matrix: Water	
Parameters	Results	Units	Repor	t Limit	DF	Prepared	Analyzed	CAS No.	Qual
200.7 Metals, Total	Analytical Me	thod: EPA 20	00.7 Prepara	tion Me	thod: EP	A 200.7			
	Pace Analytic	al Services -	Kansas City						
Boron, Total Recoverable	1.7	mg/L		0.10	1	09/14/23 12:10	09/18/23 14:00	7440-42-8	
Calcium, Total Recoverable	515	mg/L		0.20	1	09/14/23 12:10	09/18/23 14:00	7440-70-2	
2540C Total Dissolved Solids	Analytical Me	thod: SM 25	40C						
	Pace Analytic	al Services -	Kansas City						
Total Dissolved Solids	28200	mg/L		1000	1		09/13/23 10:38	3	
4500H+ pH, Electrometric	Analytical Me	thod: SM 45	00-H+B						
	Pace Analytic	al Services -	Kansas City						
pH at 25 Degrees C	7.0	Std. Units	3	0.10	1		09/12/23 15:56	5	H6
300.0 IC Anions 28 Days	Analytical Me	thod: EPA 30	0.00						
•	Pace Analytic	al Services -	Kansas City						
Chloride	15000	mg/L		2000	2000		09/21/23 20:17	16887-00-6	
Chloride	13400	mg/L		2000	2000		10/04/23 11:19	16887-00-6	
Fluoride	<0.20	mg/L		0.20	1		09/20/23 17:43	16984-48-8	
Sulfate	287	mg/L		50.0	50		09/29/23 18:25	14808-79-8	



Project: LEC 847 LF-Revised Report

Pace Project No.: 60437134

Date: 11/21/2023 12:29 PM

Sample: LEC 847LF-DUP-090723	Lab ID: 604	37134006	Collected: 09/07	7/23 12:2	5 Received: 09	9/08/23 15:00 N	Natrix: Water	
Parameters	Results	Units	Report Limit	DF	Prepared	Analyzed	CAS No.	Qual
200.7 Metals, Total	Analytical Met	hod: EPA 20	0.7 Preparation M	ethod: El	PA 200.7			
	Pace Analytica	al Services -	Kansas City					
Boron, Total Recoverable	0.44	mg/L	0.10	) 1	09/14/23 12:10	09/18/23 14:02	7440-42-8	
Calcium, Total Recoverable	217	mg/L	0.20	) 1	09/14/23 12:10	09/18/23 14:02	7440-70-2	
2540C Total Dissolved Solids	Analytical Met	hod: SM 254	10C					
	Pace Analytica	al Services -	Kansas City					
Total Dissolved Solids	2590	mg/L	66.	7 1		09/13/23 10:38		
4500H+ pH, Electrometric	Analytical Met	hod: SM 450	00-H+B					
	Pace Analytica	al Services -	Kansas City					
pH at 25 Degrees C	7.1	Std. Units	0.10	) 1		09/12/23 15:48		H6
300.0 IC Anions 28 Days	Analytical Met	hod: EPA 30	0.0					
•	Pace Analytica	al Services -	Kansas City					
Chloride	3650	mg/L	50	500		09/21/23 20:29	16887-00-6	
Fluoride	<0.20	mg/L	0.20	) 1		09/20/23 18:10	16984-48-8	
Sulfate	107	mg/L	20.0	20		09/20/23 18:24	14808-79-8	



Project: LEC 847 LF-Revised Report

Pace Project No.: 60437134

QC Batch: 864481

> Analysis Description: 200.7 Metals, Total

QC Batch Method: EPA 200.7

Laboratory: Pace Analytical Services - Kansas City

EPA 200.7

60437134002, 60437134004, 60437134005, 60437134006 Associated Lab Samples:

METHOD BLANK: 3422951 Matrix: Water

Associated Lab Samples: 60437134002, 60437134004, 60437134005, 60437134006

> Blank Reporting

Analysis Method:

Qualifiers Parameter Units Result Limit Analyzed

Boron mg/L < 0.10 0.10 09/18/23 13:03 Calcium mg/L < 0.20 0.20 09/18/23 13:03

LABORATORY CONTROL SAMPLE: 3422952

Date: 11/21/2023 12:29 PM

Spike LCS LCS % Rec Parameter Units Conc. Result % Rec Limits Qualifiers Boron 0.95 95 85-115 mg/L 1 Calcium mg/L 10 10.4 104 85-115

MATRIX SPIKE & MATRIX SPIKE DUPLICATE: 3422953 3422954

Parameter	Units	60437056001 Result	MS Spike Conc.	MSD Spike Conc.	MS Result	MSD Result	MS % Rec	MSD % Rec	% Rec Limits	RPD	Max RPD	Qual
Boron	mg/L	0.50	1	1	1.5	1.5	97	97	70-130	0	20	
Calcium	mg/L	232	10	10	242	242	102	102	70-130	0	20	

MATRIX SPIKE SAMPLE:	3422955						
		60437062001	Spike	MS	MS	% Rec	
Parameter	Units	Result	Conc.	Result	% Rec	Limits	Qualifiers
Boron	mg/L	<0.10	1	1.0	95	70-130	
Calcium	mg/L	101	10	111	97	70-130	

Results presented on this page are in the units indicated by the "Units" column except where an alternate unit is presented to the right of the result.



Project: LEC 847 LF-Revised Report

Pace Project No.: 60437134

QC Batch: 866730

Date: 11/21/2023 12:29 PM

QC Batch Method: EPA 200.7

Analysis Method: EPA 200.7

Analysis Description: 200.7 Metals, Total

Laboratory: Pace Analytical Services - Kansas City

Associated Lab Samples: 60437134001, 60437134003

METHOD BLANK: 3432274 Matrix: Water

Associated Lab Samples: 60437134001, 60437134003

ParameterUnitsBlank ResultResult LimitAnalyzed AnalyzedQualifiersmg/L<0.10</td>0.1009/29/23 12:03

Boron mg/L <0.10 0.10 09/29/23 12:03 Calcium mg/L <0.20 0.20 09/29/23 12:03

LABORATORY CONTROL SAMPLE: 3432275

Spike LCS LCS % Rec Parameter Units Conc. Result % Rec Limits Qualifiers Boron 1.0 103 85-115 mg/L 1 Calcium mg/L 10 10.9 109 85-115

MATRIX SPIKE & MATRIX SPIKE DUPLICATE: 3432276 3432277 MS MSD 60437134001 Spike Spike MS MSD MS MSD % Rec Max RPD Parameter Units Result Conc. Conc. Result Result % Rec % Rec Limits **RPD** Qual Boron mg/L 0.47 1 1 1.5 1.5 100 101 70-130 20 Calcium 220 10 10 227 231 73 106 70-130 20 mg/L



Project: LEC 847 LF-Revised Report

Pace Project No.: 60437134

QC Batch: 864208 Analysis Method: SM 2540C

QC Batch Method: SM 2540C Analysis Description: 2540C Total Dissolved Solids

Laboratory: Pace Analytical Services - Kansas City

Associated Lab Samples: 60437134002, 60437134003, 60437134004, 60437134005, 60437134006

METHOD BLANK: 3421941 Matrix: Water

Associated Lab Samples: 60437134002, 60437134003, 60437134004, 60437134005, 60437134006

Blank Reporting

Parameter Units Result Limit Analyzed Qualifiers

Total Dissolved Solids mg/L <5.0 5.0 09/13/23 10:33

LABORATORY CONTROL SAMPLE: 3421942

Spike LCS LCS % Rec Result Conc. % Rec Limits Qualifiers Parameter Units **Total Dissolved Solids** mg/L 1000 996 100 80-120

SAMPLE DUPLICATE: 3421943

60437056004 Dup Max Parameter Units Result Result **RPD RPD** Qualifiers 1320 **Total Dissolved Solids** mg/L 1370 4 10

SAMPLE DUPLICATE: 3421944

Date: 11/21/2023 12:29 PM

60436986003 Dup Max RPD RPD Parameter Units Result Result Qualifiers Total Dissolved Solids 24500 2 mg/L 25000 10

Results presented on this page are in the units indicated by the "Units" column except where an alternate unit is presented to the right of the result.



Project: LEC 847 LF-Revised Report

Pace Project No.: 60437134

QC Batch: 866941 Analysis Method: SM 2540C

QC Batch Method: SM 2540C Analysis Description: 2540C Total Dissolved Solids

Laboratory: Pace Analytical Services - Kansas City

Associated Lab Samples: 60437134001

METHOD BLANK: 3433157 Matrix: Water

Associated Lab Samples: 60437134001

Blank Reporting
Parameter Units Result Limit Analyzed Qualifiers

Total Dissolved Solids mg/L <5.0 5.0 10/02/23 11:11

LABORATORY CONTROL SAMPLE: 3433158

Spike LCS LCS % Rec Conc. Result % Rec Limits Qualifiers Parameter Units **Total Dissolved Solids** mg/L 1000 1070 107 80-120

SAMPLE DUPLICATE: 3433159

60436735002 Dup Max Parameter Units Result Result **RPD RPD** Qualifiers 1210 10 H1 **Total Dissolved Solids** mg/L 1180 3

SAMPLE DUPLICATE: 3433160

Date: 11/21/2023 12:29 PM

60438710001 Dup Max RPD RPD Parameter Units Result Result Qualifiers 10 Total Dissolved Solids 2640 0 mg/L 2650



Project: LEC 847 LF-Revised Report

Pace Project No.: 60437134

QC Batch: 863911 Analysis Method: SM 4500-H+B
QC Batch Method: SM 4500-H+B Analysis Description: 4500H+B pH

Laboratory: Pace Analytical Services - Kansas City

Associated Lab Samples: 60437134002

SAMPLE DUPLICATE: 3421007

Date: 11/21/2023 12:29 PM

 Parameter
 Units
 Result
 Dup Result
 RPD
 Max RPD
 Qualifiers

 pH at 25 Degrees C
 Std. Units
 6.9
 7.0
 1
 5
 H6

(913)599-5665



#### **QUALITY CONTROL DATA**

Project: LEC 847 LF-Revised Report

Pace Project No.: 60437134

QC Batch: 864085 Analysis Method: SM 4500-H+B
QC Batch Method: SM 4500-H+B Analysis Description: 4500H+B pH

Laboratory: Pace Analytical Services - Kansas City

Associated Lab Samples: 60437134001, 60437134003, 60437134004, 60437134005, 60437134006

SAMPLE DUPLICATE: 3421508

Date: 11/21/2023 12:29 PM

 Parameter
 Units
 60437134001 Result
 Dup Result
 Max RPD
 Max RPD
 Qualifiers

 pH at 25 Degrees C
 Std. Units
 7.0
 7.1
 1
 5
 H6



Project: LEC 847 LF-Revised Report

Pace Project No.: 60437134

Date: 11/21/2023 12:29 PM

QC Batch: 865032 Analysis Method: EPA 300.0

QC Batch Method: EPA 300.0 Analysis Description: 300.0 IC Anions

Laboratory: Pace Analytical Services - Kansas City

Associated Lab Samples: 60437134001, 60437134002, 60437134003, 60437134004, 60437134005, 60437134006

METHOD BLANK: 3425458 Matrix: Water

Associated Lab Samples: 60437134001, 60437134002, 60437134003, 60437134004, 60437134005, 60437134006

		Blank	Reporting		
Parameter	Units	Result	Limit	Analyzed	Qualifiers
Chloride	mg/L	<1.0	1.0	09/20/23 13:11	
Fluoride	mg/L	<0.20	0.20	09/20/23 13:11	
Sulfate	mg/L	<1.0	1.0	09/20/23 13:11	

METHOD BLANK: 3429169 Matrix: Water

Associated Lab Samples: 60437134001, 60437134002, 60437134003, 60437134004, 60437134005, 60437134006

Parameter	Units	Blank Result	Reporting Limit	Analyzed	Qualifiers
Chloride	mg/L	<1.0	1.0	09/21/23 17:59	
Fluoride	mg/L	<0.20	0.20	09/21/23 17:59	
Sulfate	mg/L	<1.0	1.0	09/21/23 17:59	

LABORATORY CONTROL SAMPLE:	3425459					
		Spike	LCS	LCS	% Rec	
Parameter	Units	Conc.	Result	% Rec	Limits	Qualifiers
Chloride	mg/L		4.8	95	90-110	
Fluoride	mg/L	2.5	2.5	99	90-110	
Sulfate	mg/L	5	4.9	98	90-110	

LABORATORY CONTROL SAMPLE:	3429170					
		Spike	LCS	LCS	% Rec	
Parameter	Units	Conc.	Result	% Rec	Limits	Qualifiers
Chloride	mg/L	5	4.8	96	90-110	_
Fluoride	mg/L	2.5	2.5	101	90-110	
Sulfate	mg/L	5	5.0	100	90-110	

MATRIX SPIKE & MATRIX SP	MATRIX SPIKE & MATRIX SPIKE DUPLICATE: 3425460 3425461											
		60437134001	MS Spike	MSD Spike	MS	MSD	MS	MSD	% Rec		Max	
Parameter	Units	Result	Conc.	Conc.	Result	Result	% Rec	% Rec	Limits	RPD	RPD	Qual
Chloride	mg/L	3080	1000	1000	4490	3450	134	30	80-120	26	15	E,M1, R1
Fluoride Sulfate	mg/L mg/L	<0.20 98.7	2.5 100	2.5 100	1.1 202	1.1 202	45 83	44 83	80-120 80-120	0 0		M1

Results presented on this page are in the units indicated by the "Units" column except where an alternate unit is presented to the right of the result.



Project: LEC 847 LF-Revised Report

Pace Project No.: 60437134

Date: 11/21/2023 12:29 PM

MATRIX SPIKE SAMPLE:	3425462	_					
		60437138004	Spike	MS	MS	% Rec	
Parameter	Units	Result	Conc.	Result	% Rec	Limits	Qualifiers
Chloride	mg/L	260	100	360	100	80-120	M1
Fluoride	mg/L	<0.20	50	50.8	101	80-120	
Sulfate	mg/L	1450	100	<20.0	-1330	80-120	M1



Chloride

Sulfate

Date: 11/21/2023 12:29 PM

#### **QUALITY CONTROL DATA**

Project: LEC 847 LF-Revised Report

Pace Project No.: 60437134

QC Batch: 866771 Analysis Method: EPA 300.0 QC Batch Method: EPA 300.0 Analysis Description: 300.0 IC Anions

> Laboratory: Pace Analytical Services - Kansas City

Associated Lab Samples: 60437134001, 60437134003, 60437134005

METHOD BLANK: Matrix: Water

Associated Lab Samples: 60437134001, 60437134003, 60437134005

> Blank Reporting Qualifiers Parameter Units Result Limit Analyzed <1.0 1.0 09/29/23 15:32 mg/L mg/L <1.0 1.0 09/29/23 15:32

METHOD BLANK: 3435484 Matrix: Water

Associated Lab Samples: 60437134001, 60437134003, 60437134005

		Blank	Reporting		
Parameter	Units	Result	Limit	Analyzed	Qualifiers
Chloride	mg/L	<1.0	1.0	10/04/23 10:00	
Sulfate	mg/L	<1.0	1.0	10/04/23 10:00	

LABORATORY CONTROL SAMPLE: 3432432 LCS LCS % Rec Spike Parameter Conc. Result % Rec Limits Qualifiers Units

Chloride 5 4.9 97 90-110 mg/L Sulfate 5.1 103 mg/L 5 90-110

LABORATORY CONTROL SAMPLE: 3435485 Spike LCS LCS % Rec Parameter Units Conc. Result % Rec Limits Qualifiers Chloride 5 4.9 98 90-110 mg/L Sulfate 5 5.0 100 90-110 mg/L

MATRIX SPIKE & MATRIX SPIKE DUPLICATE: 3432434 3432433

Parameter	Units	60437134001 Result	MS Spike Conc.	MSD Spike Conc.	MS Result	MSD Result	MS % Rec	MSD % Rec	% Rec Limits	RPD	Max RPD	Qual
Chloride	mg/L	3080	2500	2500	6880	5810	152	109	80-120	17	15	M1,R1
Sulfate	mg/L	98.7	50	50	153	158	108	118	80-120	3	15	

Results presented on this page are in the units indicated by the "Units" column except where an alternate unit is presented to the right of the result.



#### **QUALIFIERS**

Project: LEC 847 LF-Revised Report

Pace Project No.: 60437134

#### **DEFINITIONS**

DF - Dilution Factor, if reported, represents the factor applied to the reported data due to dilution of the sample aliquot.

ND - Not Detected at or above adjusted reporting limit.

TNTC - Too Numerous To Count

J - Estimated concentration above the adjusted method detection limit and below the adjusted reporting limit.

MDL - Adjusted Method Detection Limit.

PQL - Practical Quantitation Limit.

RL - Reporting Limit - The lowest concentration value that meets project requirements for quantitative data with known precision and bias for a specific analyte in a specific matrix.

S - Surrogate

1,2-Diphenylhydrazine decomposes to and cannot be separated from Azobenzene using Method 8270. The result for each analyte is a combined concentration.

Consistent with EPA guidelines, unrounded data are displayed and have been used to calculate % recovery and RPD values.

LCS(D) - Laboratory Control Sample (Duplicate)

MS(D) - Matrix Spike (Duplicate)

**DUP - Sample Duplicate** 

RPD - Relative Percent Difference

NC - Not Calculable.

SG - Silica Gel - Clean-Up

U - Indicates the compound was analyzed for, but not detected.

N-Nitrosodiphenylamine decomposes and cannot be separated from Diphenylamine using Method 8270. The result reported for each analyte is a combined concentration.

Reported results are not rounded until the final step prior to reporting. Therefore, calculated parameters that are typically reported as "Total" may vary slightly from the sum of the reported component parameters.

Pace Analytical is TNI accredited. Contact your Pace PM for the current list of accredited analytes.

TNI - The NELAC Institute.

### **ANALYTE QUALIFIERS**

Date: 11/21/2023 12:29 PM

E	Analyte concentration exceeded the calibration range. The reported result is estimated.
_	maryte concentration exceeded the calibration range. The reported result is estimated.

H1 Analysis conducted outside the EPA method holding time.

H6 Analysis initiated outside of the 15 minute EPA required holding time.

M1 Matrix spike recovery exceeded QC limits. Batch accepted based on laboratory control sample (LCS) recovery.

R1 RPD value was outside control limits.



# **QUALITY CONTROL DATA CROSS REFERENCE TABLE**

Project: LEC 847 LF-Revised Report

Pace Project No.: 60437134

Date: 11/21/2023 12:29 PM

Lab ID	Sample ID	QC Batch Method	QC Batch	Analytical Method	Analytical Batch					
60437134001	MW-31R-090723	EPA 200.7	866730	EPA 200.7	866772					
60437134002	MW-32-090723	EPA 200.7	864481	EPA 200.7	864587					
60437134003	MW-33-090723	EPA 200.7	866730	EPA 200.7	866772					
60437134004	MW-34-090723	EPA 200.7	864481	EPA 200.7	864587					
60437134005	MW-35-090723	EPA 200.7	864481	EPA 200.7	864587					
60437134006	LEC 847LF-DUP-090723	EPA 200.7	864481	EPA 200.7	864587					
60437134001	MW-31R-090723	SM 2540C	866941							
60437134002	MW-32-090723	SM 2540C	864208							
60437134003	MW-33-090723	SM 2540C	864208							
60437134004	MW-34-090723	SM 2540C	864208							
60437134005	MW-35-090723	SM 2540C	864208							
60437134006	LEC 847LF-DUP-090723	SM 2540C	864208							
60437134001	MW-31R-090723	SM 4500-H+B	864085							
60437134002	MW-32-090723	SM 4500-H+B	863911							
60437134003	MW-33-090723	SM 4500-H+B	864085							
60437134004	MW-34-090723	SM 4500-H+B	864085							
60437134005	MW-35-090723	SM 4500-H+B	864085							
60437134006	LEC 847LF-DUP-090723	SM 4500-H+B	864085							
60437134001	MW-31R-090723	EPA 300.0	865032							
60437134001	MW-31R-090723	EPA 300.0	866771							
60437134002	MW-32-090723	EPA 300.0	865032							
60437134003	MW-33-090723	EPA 300.0	865032							
60437134003	MW-33-090723	EPA 300.0	866771							
60437134004	MW-34-090723	EPA 300.0	865032							
60437134005	MW-35-090723	EPA 300.0	865032							
60437134005	MW-35-090723	EPA 300.0	866771							
60437134006	LEC 847LF-DUP-090723	EPA 300.0	865032							

WO#:60437134



Revision: 2

DC#\_Title: ENV-FRM-LENE-0009\_Sample

		~		76	".
- 11 11	BEIII.	MI 81	1 10 1	<b>-</b> 11	BIR
	3713		Ш		
604	3713	4			Sec

	ANALI CAL	. SCMVIUES	Revision:	2	Effective D	ate: 01/12/	2022	Issued	By: Lenexa		
Client Nan	ne:	EV	194 K	s Cent	rul						
Courier:	FedEx □	UPS	□ VIA □	Clay [	PEX □	ECI 🗆	Pace	□ Xı	roads □ Client	Other 🗆	
Tracking #:					Pace Shipp	ing Label Us	ed? Ye	es 🗆	No		
Custody Sea	l on Coole	r/Box l	Present: Ye	s/d No	□ Seals	intact: Yes,	Z N	0 🗆			
Packing Mate	erial:	Bubble	· Wrap □	Bubble E	Bags □	Foam 🗆	١	lone 🗆	Other □		
Thermometer	r Used:	T	198	Ty	/pe of Ice: 🐠	Blue N	one				
Cooler Tempo	erature (°C	C): A	s-read 4	.9 Corr.	Factor	2.3 Corre	cted	4.6		nd initials of pers ning contents:	on
Temperature sh	ould be abo	ve freez	ing to 6°C						P	V9/8/23	
Chain of Custo	ody preser	nt:			Yes	□No □N/A				× • · · · · · · · · · · · · · · · · · ·	
Chain of Custo	ody relinqu	ished:			//Yes	□No □N/A					
Samples arrive	ed within h	olding t	ime:		Yes	□No □N/A	3				
Short Hold Ti	me analys	ses (<7:	2hr):		□Yes	ØNo □N/A					
Rush Turn Ar	ound Time	e reque	ested:		□Yes	ZNo □N/A					
Sufficient volur	me:				Yes	□No □N/A					
Correct contair	ners used:				Yes	□No □N/A					
Pace container	rs used:					□No □N/A					
Containers inta	act:				/.	□No □N/A					
Unpreserved 5	035A / TX	1005/10	006 soils froz	en in 48hrs		,					
Filtered volume				<u> </u>	□Yes	1/					
Sample labels				analvees	Yes						
Samples conta					'↑ □Yes	2.47					
Containers requ		70				□No □N/A	List sa	mole IDs	s, volumes, lot #'s	of preservative	and the
(HNO <sub>3</sub> , H <sub>2</sub> SO <sub>4</sub> , H	CI<2; NaOF	l>9 Sulfi	ide, NaOH>10	Cyanide)	1	216	date/tir	ne adde	d.	, o, procervanto	und the
Exceptions: VO. Cyanide water:			TPH, OK-DRO	)	OT#: 6/	181	-				
Lead acetate st	-		ecord only)		□Yes	□No					
Potassium iodic		-	• ,	(Preserve)	□Yes	□No					
Γrip Blank pres	ent:				□Yes	,					
Headspace in V	OA vials (	>6mm	):		□Yes	1.					
Samples from U				tate:	□Yes	//					
Additional labels				viale in the		1,					
lient Notificat					OC to Client?	Y N	I Fi∉	eld Data F	Required? Y /	N	
erson Contacte	ed:				ate/Time:				,		
comments/ Res	-										
roject Manager	r Review:		5			Date	):				



# CHAIN-OF-CUSTODY / Analytical Request Document The Chain-of-Custody is a LEGAL DOCUMENT. All relevant fields must be completed accurately.

Section A	Submitting a sample via this cha  A  d Client Information:	Section B				owledgm	ent and	acceptar	ice c	Sect	ion C			d Co	nditio	ns fo	und a	at htt	ps://	info,	pacela	abs.co	om/h	ubfs/	pas	-stand	ard-t	erms.	odf.			
Company		Required Pr Report To:	-						_	_		ormat			40000									-		- I	Pa	age:	1_	Of	1	
Address:	400 E. Van Buren St	Copy To:	_	_	nphrey	antha Kar			-		ntion:		count				_	_	_	_				-								
	Phoenix, AZ 85004	оор, то.	Laui	a mi	ies, same	aniina Nar	ey		-			Name:	Eve	gy K	ansas	Cent	ral	_	_	_			_	-	_	_	_	_				
	skaney@haleyaldrich.com	Purchase On	der#:						-	Address: Pace Quote:											Regulatory Agency											
Phone:	507-251-2232 Fax	Project Name	9:	LEC	847 LF				-	Pace Project Manager: alice.spiller@pacelabs.com,											Groundwater											
Requeste	ed Due Date:	Project #:							_	Pace Profile #: 9657, line 5											State / Location											
							_				_		000	, 11110		_	_			Regu	ested	Analy	eie C	KS Filtered (Y/N)								
			£	_					Г					_	_		+	Т	1	T		<u> </u>		T	T	<del>""</del> T	Т	_				
	l e e					COLL	CTED			П		De					Į.	Ι.,	١.,	١	١١					11		1.3				
	MATRIX Drinking W	CODE ater DW	codes to left)	C=COMP)		COLL	CILD		<u>o</u>	lł	Т		Preservatives			-1-	N	N	_	N	+	+	+	┿	+	-	-	_				
	Water Waste Wat	WT er WW	8	8					COLLECTION	ı								1		ΙĒ			1						1			
	Product	P	(see valid	(G=GRAB					당	ш							ఠ		"	g				1		1 1		ΙŽ	ı			
	OAIIII EL ID	SL OL	(se	Ö.	STA	4RT	EN	۷D	ATC	SS.							-	B,Ca	15	S								9	l		- 1	
	One Character per box. Wipe (A-Z, 0-9 / , -)  Air	WP AR	삥	Ⅱ					TEMP,	CONTAINERS	g		1				8	l se	Sc	Ned					1	1 1		- j	ı			
<u> </u>	Sample Ids must be unique Tissue	OT TS	8	<u> </u>					H	ΙÈΙ	ev ev				8	<u> </u>	۱ <u>×</u>	Metals	ij	sso								힐	I ,			
TEM	. 113346	13	MATRIX CODE	SAMPLE TYPE					AP.E.	ñ	Unpreserved	2   S		핅	S2(	ret	Analyses Test	5	300 0 Anions CI,F,S	Total Dissolved Solids (TDS)					1	1 1		Residual Chlorine (Y/N)	I/ 🔐	. 10-		
느			Σ	SAI	DATE	TIME	DATE	TIME	SAMPLE	# OF	5 5	HN03	오	NaOH	Na2S203	Metha		200.7	8	of 1	됩				1			Se Se	$\mathbb{R}/\mathcal{X}$	1451	1341	
1	MW-31R-090723		wt	G		-	9/7/23	12:25	•	4	3	1			T		T	×		×	x	7	12	B	P	3u	$\neg$	8/3	W I	SPIU		
2	MW-32-090723		WT	G		- 50	9/7/23	11:45		4	3	1			T		1	×	Т		x		Ī	Ĭ	T			7	T -	1		
3	MW-33-090723		WT	G		¥	9/7/23	13:10	147	4	3	1					1	×		Т	x			H				71				
4	MVV-34-090723		WT	G			9/7/23	13:15		4	3	1	Г		T		1	T <sub>×</sub>			x		T	П	T			7)				
5	MW-35-090723		wī			_	9/7/23	14:30			3	1			T	1	1	x		Т	x	$\top$	$\dagger$	П		$\Box$	7	7/	-			
6	LEC 847LF-DUP- 090723		wt		-	2	9/7/23	12:25			3	1	П	$\exists$	T	$\top$	1	  x		x	x	$\dagger$	1	Ħ	1	$\Box$	$\dashv$	-1		1		
7				Ť			OTHE	12.20		Ħ		1			T	$\top$	1	r	Î	ŕ	Ĥ	7	t	*	1	H	7	- r	_			
8				T						П			Г	7	T	1	1	Г	T	Т	Ħ	1	1	T	T	Ħ	7	1				
9											T		П	7	T	1	1	Г		T	Ħ		T	İ	T	Ħ						
10			П							П			П				1	Г		Г			T	T	T							
11																							$\top$									
12																		Г					T									
	ADDITIONAL COMMENTS	F	ELING	QUISH	HED BY / A	AFFILIATIO	N	DATE		ì	IME			-	ACCE	PTED I	BY/A	FFILL	ATION	N			DAT	ΠE		TIME	T		SAMPL	E CONDITION	ls .	
		J	ason	R. Fr	anks / S0	CS Engine	rs	9/8/20	23	1	5:00		5	A		Pal	le					٩	18	12,	1	300	> 4	46	1	14	X	
												_		587.								_			_		4		-			
				_					-			+		_								_			+		$\dashv$					
Pa						SAMPLE	R NAME /	AND SIGI	NATI	JRE		1													I.		$\dashv$					
je 29						ESTRIBITE STATE	T Name				1				,				) F	anl:-							-	S E	no be/	ı <sub>è</sub>	s e	
SAMPLER NAME AND SIGNA PRINT Name of SAMPLEI SIGNATURE of SAMPLEI						ER:	1	200	أص	2	1	a	_ 4	Ja			anks E Się	gned:			TEMP in C  TEMP in C  (Y/N)  Custody  Custody  Scaled Cooler  (Y/N)  Samples  Final Cooler  (Y/N)  Samples  Samples  Samples  Samples  Samples  Samples  Samples					Samples Intact (Y/N)						